

# First-class service

On average, we answer the phone within **one** minute and reply to emails within 24 hours



We've been at the very forefront of innovative design in roof windows for **over 75 years** 



Our products are tried, tested and guaranteed



We have a **zero** defect philosophy embedded into our workforce



Standard products available on a **2-day** lead time



We are **reducing** emissions, working towards zero-waste production and using



Front cover features: 2x GGL SK06 2070 (Instagram: e.t.shown\_home)



# Contents

Getting daylight right	4-5
Design inspiration	
Your kitchen extension	6-7
Your extended living space	8-9
Your bedroom	10-11
Replacing your roof windows	12-13
Innovative products	
What's new?	14
VELUX ACTIVE	15
<b>NEW!</b> VELUX STUDIO roof window	16-17
<b>NEW!</b> VELUX INTEGRA® electric	
top-hung roof windows	18-19
VELUX CABRIO® balcony	20-21
VELUX bundles	
Multi roof window bundles	
for extensions	23
Multi roof window bundles for	0.4
loft conversions	24
Single roof window bundles for loft conversions	25
Single roof window bundles	23
for kitchens	26
Single roof window bundles	
for living and dining rooms	27
Sloping roof windows	
Features and finishes	28-29
Centre-pivot roof windows	30
Top-hung roof windows	31

centre-pivot roof windows	32
VELUX INTEGRA® solar powered	
centre-pivot roof windows	33
Sloping and fixed combinations	34
Sloping and vertical combinations	35
Conservation roof windows	36
Rooflights for uninhabited spaces	37
Replacing and upgrading roof windows	38
Installation products for	
sloping roof windows	39
Sun tunnels	40
Smoke ventilation systems	41
Flashings	
Recessed and standard flashings	43
Twin and combination flashings	44-45
Flat roof windows	
Curved glass rooflights	46
Flat glass rooflights	47
VELUX flat roof domes	48
VELUX flat roof domes – access and emergency escape	49
NEW! VARIO by VELUX	17
bespoke rooflights	50
VELUX modular skylights	51
Blinds and accessories	
Blinds and shutters	52-64
Accessories	65
Size quide	66

VELUX INTEGRA® electric

For long-term peace of mind, choose VELUX. Please visit **velux.co.uk/registration** to register your VELUX roof window guarantee.











### **CONTACT US**

If you'd like more information on our range of VELUX products and services or you need technical support, we're here to help.

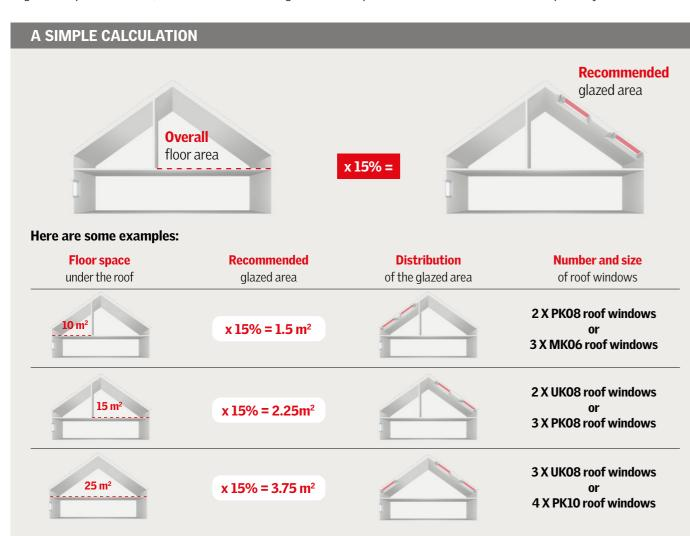
**TELEPHONE:** 01592778225 EMAIL: sales@velux.co.uk

Advice on product selection and installation instructions are also available on our website velux.co.uk

# Getting daylight **right**

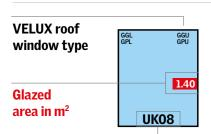
### The ideal amount of natural light

Natural light is essential to your wellbeing. The size, as well as the number of windows is fundamental to how your space will look and feel. Combining VELUX roof windows with vertical glazing is important as it allows daylight to enter your home from different angles. For optimal comfort, we recommend that the glazed areas represent **15-20%** of the overall floor space in your room.



The size chart opposite highlights the glazed area measurements that each of our standard VELUX roof window sizes will provide.

Full external size guide available on **p66**. Other glazed area measurements available on request. Please contact our customer service team on **01592 778 225** for further information.



**VELUX** size code

									_
1	GGL GPL	GGU GPU					GGL GPL	GGU	] =
07		0.47						0.91	Dimensions of pitched VELUX roof windows
	М	(04						UK04	ols I
¥	GGL GPL	GGU GPU			GGL GPL	GGU GPU		Olto I	l IS
	GI E	ui o				ui o			=
1		0.59				0.94			ă
↓∣	М	(06				SK06			
<b>∱</b>	GGL GPL	GGU GPU GTU	GGL GPL	GGU GPU	GGL GPL	GGU GPU	GGL GPL	GGU GPU	≤
	GTL	GTU							=
2		0.72		0.92		1.16		1.40	\ <u>\</u>
	   ,,,	(08	DV	80		SK08		UK08	
X	IVII	100	GGL GPL	GGU GPU		SKUO		UNUO	8
			GPL	GPU					=
2									8
	l			1.07					۱ ۳
									1
	ı		PI	(10	l		l		1
<b>†</b> [	_								









You can never have too much daylight in your home. It will always make the space lighter and brighter.

Using our recommended calculation, the above images highlight the percentage of daylight achieved in each scenario and the effect multiple roof windows can have in a room.



### DAYLIGHT SOLUTIONS

To achieve the optimum daylight design, consider the size and function of the room and where daylight will be needed.



A single roof window will not spread the light throughout the whole room.



With 2 or more roof windows you can brighten the entire room and allow the daylight to reach deeper into the space.

### **VELUX RECOMMEND**

### **VELUX INTEGRA®**

Electric roof windows give you automation at the touch of a button. Controlling the temperature in your room has never been so easy.

Find out more on p32 →

### WHITE POLYURETHANE

Moisture-resistant and maintenance-free, perfect for humid kitchens.

### **LAMINATED GLAZING**

Safety glazing will prevent glass falling into your home in case of breakage.

### PLEATED BLIND

Available in both electric or solar powered options, pleated blinds are ideal for any contemporary kitchen.

Choose the perfect kitchen product bundle for your home. See p26 for more details.



VELUX INTEGRA® electric centre-pivot white polyurethane roof window.



Suitable flashing kit for your roofing material.



VELUX INTEGRA® electric pleated blind.

### **DAYLIGHT SOLUTIONS**

To maximise daylight, consider the balance between vertical glazing and roof windows carefully.



Bifold doors will bring daylight in from one particular angle.



Combine bifold doors with 2 or more roof windows to fill the space with twice the amount of daylight.

### VELUX RECOMMEND

### **VELUX INTEGRA®**

Electric roof windows give you control at the touch of a button, perfect for out-of-reach areas.

Find out more on p32 →

### WHITE PAINTED

Bright white finish with discreet wood grain requires less maintenance.

### **LAMINATED GLAZING**

Safety glazing will prevent glass falling into your home in case of breakage.

### **PLEATED BLIND**

VELUX pleated blinds are a great solution for practical living spaces, softening incoming light on a sunny day.

Choose the perfect living/dining room product bundle for your home. Turn to p27 for further details.




VELUX INTEGRA® electric centre-pivot white painted roof window.



Suitable flashing kit for your roofing material.



VELUX INTEGRA® electric pleated blind.





Download the **VELUX MyDaylight App** to your phone and visualise how your own loft space could look with added daylight through the roof.

### DAYLIGHT SOLUTIONS

Ensure you consider the number of roof windows to maximise the potential of your loft.



A single roof window will bring in some daylight, but not the optimal amount.



With 2 or more roof windows you can brighten the whole room with more daylight.

### **VELUX RECOMMEND**

### TOP-HUNG ROOF WINDOWS

Enjoy panoramic, uninterrupted views. Find out more on p31 →

### WHITE PAINTED

Matches perfectly with modern interiors.

# NOISE REDUCTION GLAZING

Noise reduction glazing is perfect for a good night's sleep.

### **BLACKOUT BLIND**

VELUX blackout blinds offer blackout for darkness at any time.

Choose the perfect bedroom product bundle for your home. Turn to p25 for further details.



Top-hung white painted roof window.



Suitable flashing kit for your roofing material.




VELUX manual blackout blind.





Find a VELUX Certified Installer near you: velux.co.uk/findaninstaller



### **SIMPLE**

- Same standard VELUX sizes available.
- Replacement in as little as 4 hours.
- Fitted quickly and easily from inside your room.
- Minimal mess and disruption to internal finish.

### **SMART & STYLISH**

- White painted finish suits modern interiors.
- Increased range of accessories, including maintenance kits and security locks.
- Replace with VELUX INTEGRA® roof windows which can be operated at the touch of a button.
- Upgrade manual roof windows to VELUX INTEGRA® solar powered operation with an easy-to-install conversion kit.

When replacing your roof windows, this is the time to ensure you achieve the right amount of daylight. To check you have the right number and size of roof windows please refer to our guide on p4-5.



### Find out more about replacement roof windows on p38 >

### For more inspiration...

To find the best replacement roof windows for you, visit **velux.co.uk/replacement** and use our replacement configurator.

# What's new?

As market leaders in innovation, we are continously developing our product range. We are proud to announce the launch of our exciting new products below. Now there's even more opportunity to bring daylight, fresh air and style into your home.



### **VELUX STUDIO**

The new VELUX STUDIO **3-in-1** roof window gives
you the benefit of three roof
windows within one easy
installation. The opening
side elements allow for the
perfect amount of ventilation.

Find out more on  $p16 \Rightarrow$ 



# VELUX INTEGRA® electric top-hung roof windows

Easy to use, these roof windows offer total control at the touch of a button. This makes it even easier to get the most of those beautiful panoramic views.

Find out more on p18  $\rightarrow$ 





# **VELUX ACTIVE**

VELUX ACTIVE works together with your VELUX INTEGRA® roof windows, blinds and shutters, adjusting them automatically so your family enjoys a healthier indoor climate.



Code	Description	Price
VELUX ACTIVE k		
KIX 300	Kit includes indoor climate sensor, departure switch and gateway.	£183.33
KLA 300	VELUX ACTIVE indoor climate sensor.	£73.33
KLN 300	VELUX ACTIVE departure switch.	£35.83

### ▶ VELUX ACTIVE kit and components have a lead time of 5 days

Delivery time is in working days from receipt of orders placed before 4pm (UK) and 11.30am (NI).

# **VELUX ACTIVE**

Smart sensor-based operation of your VELUX roof windows, blinds and shutters.

with

NETATMO

 $Compatibility\ lets\ you\ use\ voice\ control\ to\ operate\ your\ VELUX\ INTEGRA^{\underline{s}}\ products\ for\ the\ ultimate\ in\ convenience.$ 









iPhone, iPod and iPad are registered trademarks of Apple Inc. Registered in the US and other countries. HomeKit is a trademark of Apple Inc. Google and Google Play are trademarks of Google LLC.

# INNOVATIVE PRODUCTS

- One frame with multiple sashes for easy installation.
- Extra slim profiles for aesthetic look , enhanced view and maximum daylight.

Benefits:

- Triple glazed option available for added insulation.
- More cost effective than purchasing three single roof windows of the same size.





### Roof pitch



Suitable for roof pitches between 15° and 90°.

**EDLS WK06** 303150

# **VELUX STUDIO**

One frame. More than three times the daylight.

The new VELUX STUDIO 3-in-1 roof window will become a natural focal point in your home, providing you with a bright and light-filled space with real wow factor. Perfect for loft conversions and extensions.



£320

External frame size	e (nominai w x n) mm	183/ X 11/8
Code	Glazing	3x GGL FK06
White painted p		
<b>GGLS WK06</b> 206650 U-value 1.2 W/m²K	$\label{lem:VELUX} VELUXSTUDIOwindow.3roofwindowsashesinasingleframe.Tripleglazed.$	£1,347
<b>GGLS WK06</b> 207050 U-value 1.5 W/m²K	$\label{thm:prop} VELUXSTUDIOwindow.3roofwindowsashesinasingleframe.Doubleglazed.$	£1,017
<b>EDWS WK06</b> 303150	Flashing for VELUX STUDIO roof window. Suitable for tiles up to 120mm thick.	£320

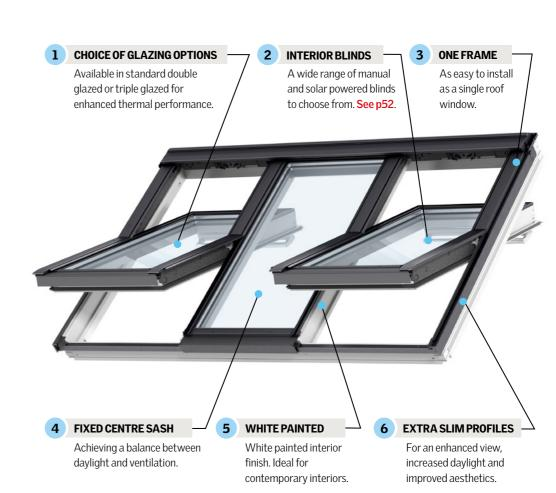
> Studio roof windows and flashings have a a delivery time of 2 days except GGLS 206650 which is 7 days.

Flashing for VELUX STUDIO roof window. Suitable for slate up to 8mm thick.

▶ Delivery time is in working days from receipt of orders placed before 4pm (UK) and 11.30am (NI).

### Available accessories:

- Internal blinds available in either solar powered or manual operation.
- Compatible with VELUX INTEGRA® solar powered conversion kits. Can be retro-fitted at any time.



Flood your home with daylight

As standard we recommend that the glazed areas within a room represent **15-20%** of the overall floor space.

Please refer to our guide on getting daylight right in your home on p4-5 when planning your VELUX STUDIO roof window installation.

Upgrade to
VELUX INTEGRA®
with a solar powered conversion kit.
See p38

# INNOVATIVE PRODUCTS

• Full 45° opening allows for stunning views.

Benefits:

 Ideal for loft conversions, allowing you to maximise the space and control with ease at the touch of a button.





### Roof pitch



Suitable for roof pitches between 15° and 65°.

# VELUX INTEGRA® electric top-hung roof windows

All the benefits of top-hung and effortless remote-controlled electric operation together at last. It's perfect for creating a balcony-like feeling with spectacular panoramic views.

### VELUX INTEGRA® electric top-hung roof windows

 
 External frame size (nominal w x h) cm
 66x118
 66x140
 78x118
 78x140
 94x140
 114x118
 114x140

 Code
 Description
 FK06
 FK08
 MK06
 MK08
 PK06
 PK08
 SK06
 SK08

 White polyurethane
 \$875
 \$921
 \$902
 \$957
 \$1,053
 \$1,071
 \$1,112

 GPU 007021U U-value 1.3 W/m²K
 Triple glazed. Laminated inner, toughened outer pane. U-value 1.0 W/m²K
 \$1,040
 \$1,086
 \$1,067
 \$1,122
 \$1,122
 \$1,218
 \$1,236
 \$1,277

Profile set for installations (EDN, EDJ, flashing kits)	FK06	МК06	РК06	SK06	FK08	МК08	PK08	SK08
Required for all recessed installations of GPU VELUX electric INTEGRA® top-hung roof windows		ZWP WK0				ZWP WK08		

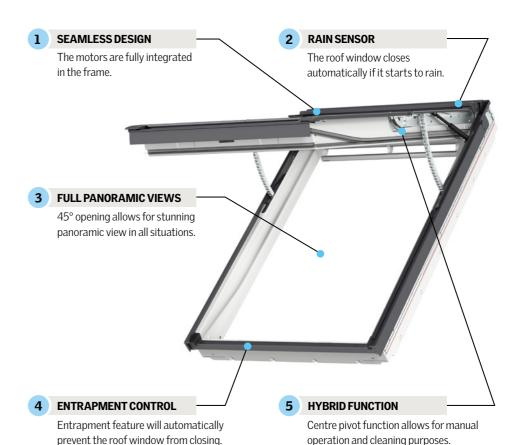
- All roof windows have a lead time of 16 days.
- Not compatible with twin flashings, sloping and vertical combinations and insulated replacement flashings.
- ▶ Delivery time is in working days from receipt of orders placed before 4pm (UK) and 11.30am (NI).

\*Anti-dew coating reduces number of hours external condensation is present.

Please note VELUX INTEGRA® electic top -hung roof windows are only compatible with manual or solar powered blinds.

All
VELUX INTEGRA®
roof windows are
compatible with
VELUX ACTIVE.
See p15

—



# The perfect choice for loft conversions

Our VELUX INTEGRA® electric top-hung roof windows effortlessly transform your space, filling it with daylight. They are the ideal choice for maximising the space in your loft conversion. You can easily open the roof window using the convenient wall switch, or add VELUX ACTIVE for a healthier indoor climate that can be controlled via the smart phone app.

### Benefits:

Roof pitch

35°-53°

Suitable for roof pitches between 35° and 53°.

- Transforms from a roof window into a balcony in seconds.
- The top element opens outwards giving you extra headroom and beautiful panoramic views.





# VELUX CABRIO® balcony

Transforms from a roof window into a balcony in seconds

VELUX CABI	RIO® balcony		100mm gap		100mm gap		100esm gap
External frame size	(nominal w x h) cm	78 x 252	166 x 252	94 x 252	198 x 252	114 x 252	238 x 252
Code	Description	MK19	MK19	PK19	PK19	SK19	SK19
	e: Single VELUX CABRIO® balcony white pair ghened outer pane with easy-to-clean and ar (s).						
<b>GDL SDOLOO1</b> U-value 1.2 W/m²K	VELUX CABRIO® balcony + flashings for slate up to 8mm thick.	£2,047	-	£2,201	-	£2,349	-
GDL SDOW001 U-value 1.2 W/m²K	VELUX CABRIO® balcony + flashings for tiles up to 120mm in profile.	£2,047	-	£2,201	-	£2,349	-
<b>GDL SKOL222</b> U-value 1.2 W/m²K	VELUX CABRIO® balcony + 1 x GPL & 1 x GIL. Flashings for slate up to 8mm thick.	-	£3,819	-	£4,071	-	£4,383
GDL SKOW224 U-value 1.2 W/m²K	VELUX CABRIO® balcony + 1 x GPL & 1 x GIL. Flashings for tiles up to 120mm in profile.	-	£3,819	-	£4,071	-	£4,383
► All roof window	s have a delivery time of 7 days.						

 ${}^*\!Anti\text{-}dew\ coating\ reduces\ number\ of\ hours\ external\ condensation\ is\ present.}$ 

Delivery time is in working days from receipt of orders placed before 4pm (UK) and 11.30am (NI).



Other combinations available – please contact us for further information.

Give your loft conversion the wow factor it deserves

The top-hung upper section opens out, whilst the bottom section unfolds into a glazed balcony with side railings. The single balcony can easily be combined with additional top-hung and fixed sloping roof windows for even more daylight. Triple glazing is featured as standard, contributing to an energy-efficient installation, which includes a toughened outer and laminated inner pane for additional safety.

# **VELUX BUNDLES** VELUX bundles -Completing your perfect project with ease Achieving a hassle-free project means choosing the right materials and fittings. It's important to specify everything you need at the outset to get it right first time. If you have read through our daylight solution guide on p4-5, you will have an idea of the size and quantity of roof windows you require for your space. To make life easier, we've selected the optimal products for key projects, shown here as VELUX product bundles. You can order everything you need to optimise your installation with one single code, ensuring you choose the products that work best for the size and function of your room. velux.co.uk/bundles

# Multi roof window bundles for extensions

Creating the perfect balance between vertical glazing and the right number of roof windows will bring daylight deeper into your extension. Our multi roof window bundles for extensions will help you achieve this balance, along with giving you the easiest way to order **three** VELUX roof windows for your extension.



### **FLASHINGS**

Marry the roof window to the roofing material.



### INSTALLATION PRODUCTS

Ensure a well-insulated and weathertight installation.



### **VELUX INTEGRA® ELECTRIC CENTRE-PIVOT WHITE**

POLYURETHANE ROOF WINDOWS Can be operated at the touch of a button to open automatically. White painted internal finish also available.



### MANUAL CENTRE-PIVOT WHITE POLYURETHANE ROOF WINDOWS

Ideal for when the roof window is within reach or above furniture. White painted internal finish also available.



		Glazed area each	1.41	1.77	2.16	2.82
		oundle provides in m <sup>2</sup>	78 x 98	78 x 118	78 x 140	114 x 118
Code	Description		MK04	MK06	MK08	SK06
<b>VELUX INTEGI</b>	RA® roof window bundles					
GGU S20W03	$3\text{VELUX}\text{INTEGRA}^{\circledcirc}$ electric white polyurethane roof windows with standard complete with insulated flashings for a tiled roof.	aminated glazing	£2,259	£2,409	£2,556	£2,844
GGU S20L03	$3\text{VELUX}\text{INTEGRA}^{\circledcirc}$ electric white polyurethane roof windows with standard complete with insulated flashings for a slate roof.	aminated glazing	£2,259	£2,409	£2,556	£2,844
GGL S20W03	3 VELUX INTEGRA® electric white painted roof windows with standard lamins with insulated flashings for a tiled roof.	ated glazing complete	£2,049	£2,172	£2,292	£2,529
GGL S20L03	3 VELUX INTEGRA® electric white painted roof windows with standard lamins with insulated flashings for a slate roof.	ated glazing complete	£2,049	£2,172	£2,292	£2,529
Manual roof w	indow bundles					
GGU S10W03	3centre-pivot white polyurethane roof windows with standard laminated glazinsulated flashings for a tiled roof.	ng complete with	£1,329	£1,479	£1,626	£1,914
GGU S10L03	3centre-pivot white polyurethane roof windows with standard laminated glazinsulated flashings for a slate roof.	ng complete with	£1,329	£1,479	£1,626	£1,914
GGL S10W03	3centre-pivot white painted roof windows with standard laminated glazing coflashings for a tiled roof.	mplete with insulated	£1,119	£1,242	£1,362	£1,599
GGL S10L03	3centre-pivot white painted roof windows with standard laminated glazing coflashings for a slate roof.	mplete with insulated	£1,119	£1,242	£1,362	£1,599

- All bundles have a delivery time of 2 days.
- Delivery time is in working days from receipt of orders placed before 4pm (UK) and 11.30am (NI).

# Multi roof window bundles for loft conversions

Installing VELUX roof windows in your loft conversion will add natural light and ventilation, turning a previously dark space into a comfortable, healthy room. Adding multiple roof windows maximises the amount of daylight in your loft. Our multi roof window loft bundles provide you with the ideal solution for ordering **three** VELUX roof windows for this space, with ease.



### **FLASHINGS**

Marry the roof window to the roofing material.



### **INSTALLATION PRODUCTS**

Ensure a well-insulated and weathertight installation.



### **TOP-HUNG WHITE PAINTED ROOF WINDOWS**

Ideal for when the roof window is within reach, to make the most of your view. Maintenancefree white polyurethane internal finish also available.



### **CENTRE-PIVOT WHITE PAINTED ROOF WINDOWS**

internal finish also available.

Ideal for when the roof window is set higher in the roof pitch or above furniture. Maintenance-free white polyurethane



		Glazed area each	1.41	1.77	2.16	2.82
		bundle provides in m <sup>2</sup>	78 x 98	78 x 118	78 x 140	114 x 118
Code	Description		MK04	MK06	MK08	SK06
Top-hung roof windo	w bundles					
GPL S10W03	$3\mbox{top-hung}$ white painted roof windows with standard laminated glazi flashings for a tiled roof.	ng complete with insulated	£1,440	£1,602	£1,764	£2,079
GPL S10L03	$3\mbox{top-hung}$ white painted roof windows with standard laminated glazi flashings for a slate roof.	ng complete with insulated	£1,440	£1,602	£1,764	£2,079
GPU S10W03	$3\mbox{top-hung}$ white polyurethane roof windows with standard laminated insulated flashings for a tiled roof.	l glazing complete with	£1,695	£1,830	£2,016	£2,382
GPU S10L03	3 top-hung white polyurethane roof windows with standard laminated insulated flashings for a slate roof.	d glazing complete with	£1,695	£1,830	£2,016	£2,382
Centre-pivot roof wir	ndow bundles					
GGL S10W03	3 centre-pivot white painted roof windows with standard laminated glinsulated flashings for a tiled roof.	lazing complete with	£1,119	£1,242	£1,362	£1,599
GGL S10L03	3 centre-pivot white painted roof windows with standard laminated glinsulated flashings for a slate roof.	lazing complete with	£1,119	£1,242	£1,362	£1,599
GGU S10W03	3 centre-pivot white polyurethane roof windows with standard lamina insulated flashings for a tiled roof.	ted glazing complete with	£1,329	£1,479	£1,626	£1,914
GGU S10L03	3 centre-pivot white polyurethane roof windows with standard lamina insulated flashings for a slate roof.	ted glazing complete with	£1,329	£1,479	£1,626	£1,914

- ▶ All bundles have a delivery time of 2 days.
- Delivery time is in working days from receipt of orders placed before 4pm (UK) and 11.30am (NI).

# Single roof window bundles for loft conversions

Daylight is a big consideration in bedrooms. On the one hand you want a bright and airy room, but most people like a darker room for a good night's sleep, so this bundle combines a blackout blind with your choice of **one** roof window.



**FLASHING** Marries the roof window to the roofing material.



INSTALLATION **PRODUCT** Ensures a well-insulated and weathertight installation.



WHITE PAINTED **ROOF WINDOW** Ideal for when the roof window is within reach to create a feeling of extra space.

BLIND

Fabric offers

for darkness,

nights sleep.

ensuring a good

complete blackout



Blackout blind available in 2 colours: white or beige.



		55 x 98	78 x 98	78 x 118	78 x 140	94 x 140	114 x 118
Code	Description	СКО4	МК04	MK06	MK08	PK08	SK06
Top-hung roof windo	ow bundles						
GPL S10L04	Top-hung white painted roof window with laminated safety glazing, insulated flashing for slate and blackout blind in white.	£506	£552	£610	£670	£767	£789
GPL S10L06	Top-hung white painted roof window with laminated safety glazing, insulated flashing for slate and blackout blind in beige.	£506	£552	£610	£670	£767	£789
GPL S10W08	Top-hung white painted roof window with laminated safety glazing, insulated flashing for tiles and blackout blind in white.	£506	£552	£610	£670	£767	£789
GPL S10W06	Top-hung white painted roof window with laminated safety glazing, insulated flashing for tiles and blackout blind in beige.	£506	£552	£610	£670	£767	£789
Centre-pivot roof wi	indow bundles						
GGL S10L04	Centre-pivot, white painted roof window with laminated safety glazing, insulated flashing for slate and blackout blind in white.	£408	£445	£490	£536	£611	£629
GGL S10L06	Centre-pivot, white painted roof window with laminated safety glazing, insulated flashing for slate and blackout blind in beige.	£408	£445	£490	£536	£611	£629
GGL S10W07	Centre-pivot, white painted roof window with laminated safety glazing, insulated flashing for tiles and blackout blind in white.	£408	£445	£490	£536	£611	£629
GGL S10W05	Centre-pivot, white painted roof window with laminated safety glazing, insulated flashing for tiles and blackout blind in beige.	£408	£445	£490	£536	£611	£629

- ▶ All bundles have a delivery time of 2 days.
- Delivery time is in working days from receipt of orders placed before 4pm (UK) and 11.30am (NI).

Kitchens see their fair share of steam and moisture, which is why our single kitchen bundles feature **one** roof window with a moisture-resistant white polyurethane internal finish. Complete with flashing kit and installation products, these bundles include the most effective use of product for your kitchen space.




Delivery time is in working days from receipt of orders placed before 4pm (UK) and 11.30am (NI).

Both pleated blind options available in 2 colours. Choose from: white or beige.

		55 x 98	78 x 98	78 x 118	78 x 140	94 x 140	114 x 118
Code	Description	СК04	MK04	MK06	MK08	PK08	SK06
VELUX INTEGRA® ele	ctric centre-pivot roof window bundles						
GGU SDOL11201	$VELUX\ INTEGRA @\ electric\ maintenance-free\ white\ polyure than eroof\ window\ with\ insulated\ flashing\ for\ slate\ and\ white\ electric\ pleated\ blind.$	£851	£894	£948	£1,003	£1,093	£1,113
GGU SDOL11202	$\label{lem:VELUX} VELUX INTEGRA@ electric maintenance-free white polyure than eroof window with insulated flashing for slate and beige electric pleated blind.$	£851	£894	£948	£1,003	£1,093	£1,113
GGU SD0W11201	VELUX INTEGRA® electric maintenance-free white polyurethane roof window with insulated flashing for tiles and white electric pleated blind.	£851	£894	£948	£1,003	£1,093	£1,113
GGU SD0W11202	VELUX INTEGRA® electric maintenance-free white polyurethane roof window with insulated flashing for tiles and beige electric pleated blind.	£851	£894	£948	£1,003	£1,093	£1,113
Manual centre-pivot	roof window bundles						
GGU SDOL11102	Centre-pivot maintenance-free white polyurethane window with insulated flashing for slate and white venetian blind.	£492	£537	£593	£650	£742	£764
GGU SDOW11102	Centre-pivot maintenance-free white polyurethane window with insulated flashing for tiles and white venetian blind.	£492	£537	£593	£650	£742	£764
► All bundles have a de	elivery time of 2 days.						

# Single roof window bundles for living and dining rooms

It's where you spend quality time entertaining guests and relaxing, so make sure your living and dining space is welcoming and comfortable. This bundle provides you with the perfect solution for installing **one** roof window, including a pleated blind, letting you make the most of daylight whilst being able to close the blinds at night to ensure a cosy space for evenings in.



Both pleated blind options available in 2 colours. Choose from: white or beige.

		55 x 98	78 x 98	78 x 118	78 x 140	94 x 140	114 x 118
Code	Description	СКО4	MK04	MK06	MK08	PK08	SK06
VELUX INTEGRA® elec	tric centre-pivot roof window bundles						
GGL SD0L11201	VELUX INTEGRA® electric white painted roof window with insulated flashing for slate and white electric pleated blind.	£787	£824	£869	£915	£990	£1,008
GGL SD0L11202	VELUX INTEGRA® electric white painted roof window with insulated flashing for slate and beige electric pleated blind.	£787	£824	£869	£915	£990	£1,008
GGL SD0W11201	VELUX INTEGRA® electric white painted roof window with insulated flashing for tiles and white electric pleated blind.	£787	£824	£869	£915	£990	£1,008
GGL SD0W11202	VELUX INTEGRA electric white painted roof window with insulated flashing for tiles and beige electric pleated blind.	£787	£824	£869	£915	£990	£1,008
Manual centre-pivot re	oof window bundles						
GGL SDOL11103	Centre-pivot white painted roof window with insulated flashing for slate and white pleated blind. $ \\$	£408	£445	£490	£536	£611	£629
GGL SD0L11104	Centre-pivot white painted roof window with insulated flashing for slate and beige pleated blind.	£408	£445	£490	£536	£611	£629
GGL SDOW11103	Centre-pivot white painted roof window with insulated flashing for tiles and white pleated blind.	£408	£445	£490	£536	£611	£629
GGL SDOW11104	Centre-pivot white painted roof window with insulated flashing for tiles and beige pleated blind.	£408	£445	£490	£536	£611	£629

- All bundles have a delivery time of 2 days.
- Delivery time is in working days from receipt of orders placed before 4pm (UK) and 11.30am (NI)

# Our product features at a glance

Our highly engineered roof windows have the latest technology built-in. Our research and development teams are continuously refining products to improve performance.

The following features come as standard with all of our roof windows and are designed to make installation and operation easier, as well as ensuring our products look their best.

We are the only roof window manufacturer offering safety glazing as standard.



Safety glazing as standard in all roof windows.



High quality pivot hinges for smooth operation.



VELUX ThermoTechnology™ uses less energy and keeps your home warm.



Easy cleaning of the outside pane with built-in barrel bolt.



Simple red and blue line bracket system differentiates between standard and recessed installation.



Ventilation bar lets fresh air into your home even when roof window is closed.



Click-on covers make your installation easier. faster and safer.



Straight-forward blind installation with our patented mounting brackets.

Pick&Click!\*

# The finishing touch to suit your home

### THREE INTERNAL FINISH OPTIONS

Lighter, brighter modern living spaces are more popular than ever. To ensure you have the means to make the most of your project, we offer three internal finish options. All finishes have the same high VELUX quality combined with:

- laminated safety glass as standard
- · straightforward installation
- · excellent value for money.

### WHITE POLYURETHANE FINISH

- · Wooden core encased in moisture-resistant white polyurethane. The first choice for humid rooms such as kitchens and bathrooms.
- No visible joints, so dirt can't accumulate in the corners.
- Maintenance-free, which is ideal for out-of-reach areas.
- · Thermally moulded timber core delivers improved insulation.



SLOPING ROOF WINDOWS

### WHITE PAINTED FINISH

- · Painted before assembly for a flawless finish and outstanding durability.
- Bright white finish with discreet wood grain matches perfectly with modern interiors.
- Lower maintenance than pine finish roof windows.
- Highly UV resistant, water-based breathable paint to preserve a crisp, bright look.



### **PINE FINISH**

- · Matches perfectly with traditional interiors.
- · Protective triple coat clear lacquer helps to preserve the timber of the window.



# Benefits: • Convenient, even with furniture placed beneath

- the roof window. • Easy to open and close with
- the ventilation bar.

### Roof pitch









### Benefits:

- Enjoy panoramic views.Rotates 180° for easy cleaning from the inside.

SLOPING ROOF WINDOWS

• Most sizes suitable for emergency escape purposes.

### Roof pitch



Suitable for roof pitches between 15° and 55°. Also suitable for roof pitches between 55° and 75° with special springs. Please specify when ordering.

# VELUX centre-pivot roof windows

### The classic choice

External frame size	(nominal w x h) cm	55 x 78	55 x 98	55 x 118	78 x 98	66 x 118	78 x 118	78 x 140	134 x 98	94 x 140	114 x 118	94 x 160	134 x 140
Code	Glazing	CK02	СК04	СК06	MK04	FK06	MK06	MK08	UK04	PK08	SK06	PK10	UK08
White polyureth													
<b>GGU 0070</b> U-value 1.3 W/m²K	Laminated inner, toughened outer pane.	£306	£323	£337	£351	£376	£397	£439	£506	£513	£527	£541	£615
<b>GGU 0068</b> U-value 1.1 W/m²K	Triple glazed. Laminated inner, toughened outer pane. Rain noise reduction.	£391	£408	£422	£436	£461	£482	£524	£591	£598	£612	£626	£700
<b>GGU 0066</b> U-value 1.0 W/m²K	Triple glazed. Laminated inner, toughened outer pane. Anti-dew* and easy-to-clean coating.	£471	£488	£502	£516	£541	£562	£604	£671	£678	£692	£706	£780
<b>GGU 0062</b> U-value 0.92 W/m²K	Triple glazed. Laminated inner, toughened outer with anti-dew* coating. Further enhanced noise reduction.	£556	£573	£587	£601	£626	£647	£689	-	£763	£777	£791	-
<b>GGU 0070Q</b> U-value 1.3 W/m²K	Laminated inner, toughened outer pane. Enhanced security.	£391	£408	-	£436	£461	£482	£524	£591	£598	£612	£626	£700
White painted													
<b>GGL 2070</b> U-value 1.3 W/m²K	Laminated inner, toughened outer pane.	£244	£259	£270	£281	£301	£318	£351	£405	£410	£422	£433	£492
<b>GGL 2068</b> U-value 1.1 W/m²K	Triple glazed. Laminated inner, toughened outer pane. Rain noise reduction.	£329	£344	£355	£366	£386	£403	£436	£490	£495	£507	£518	£577
<b>GGL 2066</b> U-value 1.0 W/m²K	Triple glazed. Laminated inner, toughened outer pane. Anti-dew* and easy-to-clean coating.	£409	£424	£435	£446	£466	£483	£516	£570	£575	£587	£598	£657
<b>GGL 2062</b> U-value 0.92 W/m²K	Triple glazed. Laminated inner, toughened outer with anti-dew* coating. Further enhanced noise reduction.	£494	£509	£520	£531	£551	£568	£601	-	£660	£672	£683	-
<b>GGL 2070Q</b> U-value 1.3 W/m²K	Laminated inner, toughened outer pane. Enhanced security.	£360	£378	-	£366	£386	£439	£436	£490	£495	£505	£518	£577

- ▶ All roof windows have a delivery time of 2 days except '62' and '70Q' pane windows which are 7 days.
- Delivery time is in working days from receipt of orders placed before 4pm (UK) and 11.30am (NI).

\*Anti-dew coating reduces number of hours external condensation is present.

# VELUX top-hung roof windows

A great choice for loft conversions

External frame size (ı	nominal w x h) cm	55 x 98	55 x 118	78 x 98	66 x 118	78 x 118	78 x 140	134 x 98	94 x 140	114 x 118	94 x 160	134 x 140
Code	Glazing	СК04	CK06▲	MK04▲	FK06▲	MK06▲	MK08▲	UK04▲	PK08▲	SK06₄	PK10▲	UK08 <b>▲</b>
<b>GPU 0070</b> U-value 1.3 W/m²K	Laminated inner, toughened outer pane.	£419	£437	£473	£487	£514	£569	-	£665	£683	£701	£797
<b>GPU 0068</b> U-value 1.1 W/m²K	Triple glazed. Laminated inner, toughened outer pane. Rain noise reduction.	£504	£522	£540	£572	£599	£654	-	£750	£768	£786	£882
<b>GPU 0066</b> U-value 1.0 W/m²K	Triple glazed. Laminated inner, toughened outer pane. Anti-dew* and easy-to-clean coating.	£584	£602	£620	£652	£679	£734	-	£830	£848	£866	£962
<b>GPU 0062</b> U-value 0.96 W/m²K	Triple glazed. Laminated inner, toughened outer with anti-dew* coating. Further enhanced noise reduction.	£669	£687	£705	£737	£764	£819	-	£915	£933	£951	-
White painted												
<b>GPL 2070</b> U-value 1.3 W/m²K	Laminated inner, toughened outer pane.	£357	£372	£388	£415	£438	£485	£558	£566	£582	£597	£679
<b>GPL 2068</b> U-value 1.1 W/m²K	Triple glazed. Laminated inner, toughened outer pane. Rain noise reduction.	£442	£457	£473	£500	£523	£570	£643	£651	£667	£682	£764
<b>GPL 2066</b> U-value 1.0 W/m²K	Triple glazed. Laminated inner, toughened outer pane. Anti-dew* and easy-to-clean coating.	£522	£537	£553	£580	£603	£650	£723	£731	£747	£762	£844

- $\blacktriangle$  Sizes suitable for emergency escape requirements.
- All roof windows have a delivery time of 2 days except GPU 0066, GPU 0062 and GPL 2062 which are 7 days.
- Delivery time is in working days from receipt of orders placed before 4pm (UK) and 11.30am (NI).

### Opening options



### 45° OPENINGS

GPU and GPL roof windows open to any position up to 45°.



### **EMERGENCY ESCAPE**

Due to the unrestricted opening area, a large selection of roof windows are suitable for emergency escape purposes.

<sup>\*</sup>Anti-dew coating reduces number of hours external condensation is present.

### Benefits:

- VELUX INTEGRA® roof windows have rain sensors meaning they automatically close when it rains.
- Ideal for out-of-reach areas.
- VELUX INTEGRA® roof windows offer control at your fingertips and provide fresh air, better indoor comfort and home security.

### Roof pitch



Suitable for roof pitches between 15° and 90°.



### Benefits:

• No need for a mains power supply.

SLOPING ROOF WINDOWS

- VELUX INTEGRA® roof windows have rain sensors meaning they automatically close when it rains.
- Ideal for out-of-reach areas.
- VELUX INTEGRA® roof windows offer control at your fingertips and provide fresh air, better indoor comfort and home security.

### Roof pitch



15°-90°

Suitable for roof pitches between 15° and 90°.

# VELUX INTEGRA® electric centre-pivot roof windows

The ideal solution for out-of-reach areas

External frame size	(nominal w x h) cm	55 x 78	55 x 98	55 x 118	78 x 98	66 x 118	78 x 118	78 x 140	134 x 98	94 x 140	114 x 118	94 x 160	134 x 14
Code	Glazing	CK02	<b>CK04</b>	CK06	MK04	FK06	MK06	MK08	UK04	PK08	SK06	PK10	UK08
VELUX INTEGRA	A® electric												
White polyureth													
<b>GGU 007021U</b> U-value 1.3 W/m²K	Laminated inner, toughened outer pane.	£616	£633	£647	£661	£686	£707	£749	£816	£823	£837	£851	£925
* <b>GGU 006821U</b> U-value 1.1 W/m²K	Triple glazed. Laminated inner, toughened outer pane. Easy-to-clean coating, Rain noise reduction.	£701	£718	£732	£746	£771	£792	£834	£901	£908	£922	£936	£1,010
<b>GGU 006621U</b> U-value 1.0 W/m²K	Triple glazed. Laminated inner, toughened outer pane. Anti-dew** and easy-to-clean coating.	£781	£798	£812	£826	£851	£872	£914	£981	£988	£1,002	£1,016	£1,090
White painted													
<b>GGL 207021U</b> U-value 1.3 W/m²K	Laminated inner, toughened outer pane.	£554	£569	£580	£591	£611	£628	£661	£715	£720	£732	£743	£802
* <b>GGL 206821U</b> U-value 1.1 W/m²K	Triple glazed. Laminated inner, toughened outer pane. Rain noise reduction.	£639	£654	£665	£676	£696	£713	£746	£800	£805	£817	£828	£887
<b>GGL 206621U</b> U-value 1.0 W/m²K	Triple glazed. Laminated inner, toughened outer pane. Anti-dew** and easy-to-clean coating.	£719	£734	£745	£756	£776	£793	£826	£880	£885	£897	£908	£967
► All roof window	ws have a delivery time of 2 days exce	ept '66' p	ane win	dows w	hich are	7-11 day	S.						

- Delivery time is in working days from receipt of orders placed before 4pm (UK) and 11.30am (NI).

<sup>\*</sup>GGU 006821U and GGL 206821U available May 2020. \*\*Anti-dew coating reduces number of hours external condensation is present.



### Electric

- Operate your roof windows with a convenient wall switch.
- Fully integrated motor which runs almost without a sound.



Electric powered roof windows



Rain sensor



peace of mind



Ideal solution for out-of-reach areas

# VELUX INTEGRA® solar powered centre-pivot roof windows

No need for a mains power supply

(nominal w x h) cm	55 x 78	55 x 98	55 x 118	78 x 98	66 x 118	78 x 118	78 x 140	134 x 98	94 x 140	114 x 118	94 x 160	134 x 140
Glazing	CK02	СК04	CK06	MK04	FK06	MK06	MK08	UK04	PK08	SK06	PK10	UK08
A® solar powered												
Laminated inner, toughened outer pane.	£656	£673	£687	£701	£726	£747	£789	£856	£863	£877	£891	£965
Triple glazed. Laminated inner, toughened outer pane. Rain noise reduction.	£741	£758	£772	£786	£811	£832	£874	£941	-	£962	£976	£1,050
Triple glazed. Laminated inner, toughened outer pane. Anti-dew** and easy-to-clean coating.	£821	£838	£852	£866	£891	£912	£954	£1,021	£1,028	£1,042	£1,056	£1,130
Laminated inner, toughened outer pane.	£594	£609	£620	£631	£651	£668	£701	£755	£760	£772	£783	£842
Triple glazed. Laminated inner, toughened outer pane. Rain noise reduction.	£679	£694	£705	£716	£736	£753	£786	£840	-	£857	£868	£927
Triple glazed. Laminated inner, toughened outer pane. Anti-dew** and easy-to-clean coating.	£759	£774	£785	£796	£816	£833	£866	£920	£925	£937	£948	£1,007
	Glazing  A® solar powered  Jane  Laminated inner, toughened outer pane.  Triple glazed. Laminated inner, toughened outer pane. Rain noise reduction.  Triple glazed. Laminated inner, toughened outer pane.  Anti-dew** and easy-to-clean coating.  Laminated inner, toughened outer pane.  Triple glazed. Laminated inner, toughened outer pane. Rain noise reduction.  Triple glazed. Laminated inner, toughened outer pane.  Triple glazed. Laminated inner, toughened outer pane.	Glazing CK02  A® solar powered  Iane  Laminated inner, toughened outer pane. £656  Triple glazed. Laminated inner, toughened outer pane. Rain noise reduction.  Triple glazed. Laminated inner, toughened outer pane. Anti-dew** and easy-to-clean coating.  Laminated inner, toughened outer pane. £594  Triple glazed. Laminated inner, toughened outer pane. Rain noise reduction.  Triple glazed. Laminated inner, toughened outer pane. £679  Triple glazed. Laminated inner, toughened outer pane. £679  Triple glazed. Laminated inner, toughened outer pane. £759	Glazing CK02 CK04  A® solar powered  Iane  Laminated inner, toughened outer pane.  Laminated inner, toughened outer pane.  Triple glazed. Laminated inner, toughened outer pane. Rain noise reduction.  Triple glazed. Laminated inner, toughened outer pane.  Anti-dew** and easy-to-clean coating.  Laminated inner, toughened outer pane.  £594 £609  Triple glazed. Laminated inner, toughened outer pane. Rain noise reduction.  Triple glazed. Laminated inner, toughened outer pane. £679 £694  Triple glazed. Laminated inner, toughened outer pane. £759 £774	Glazing CK02 CK04 CK06  A® solar powered  Ianne  Laminated inner, toughened outer pane.  Laminated inner, toughened outer pane.  Triple glazed. Laminated inner, toughened outer pane. Rain noise reduction.  Triple glazed. Laminated inner, toughened outer pane. Anti-dew** and easy-to-clean coating.  Laminated inner, toughened outer pane.  £594 £609 £620  Triple glazed. Laminated inner, toughened outer pane. Rain noise reduction.  Triple glazed. Laminated inner, toughened outer pane. £679 £694 £705 reduction.  Triple glazed. Laminated inner, toughened outer pane. £759 £774 £785	Glazing CK02 CK04 CK06 MK04  A® solar powered  Anne  Laminated inner, toughened outer pane.  Triple glazed. Laminated inner, toughened outer pane. Rain noise reduction.  Triple glazed. Laminated inner, toughened outer pane. Anti-dew** and easy-to-clean coating.  Triple glazed. Laminated inner, toughened outer pane. Anti-dew** and easy-to-clean coating.  Expanding CK02 CK04 CK06 MK04  £667 £673 £687 £701  £786 £772 £786  £786  £821 £838 £852 £866  £821 £838 £852 £866  £821 £838 £852 £866  £831  Triple glazed. Laminated inner, toughened outer pane. £594 £609 £620 £631  Triple glazed. Laminated inner, toughened outer pane. £679 £694 £705 £716  Triple glazed. Laminated inner, toughened outer pane. £759 £774 £785 £796	Glazing CK02 CK04 CK06 MK04 FK06  A® solar powered  Anne  Laminated inner, toughened outer pane.  Laminated inner, toughened outer pane. E741 F758 F772 F786 F811  Triple glazed. Laminated inner, toughened outer pane. Rain noise reduction.  Triple glazed. Laminated inner, toughened outer pane. Anti-dew** and easy-to-clean coating.  Laminated inner, toughened outer pane. F594 F609 F620 F631 F651  Triple glazed. Laminated inner, toughened outer pane. Rain noise reduction.  Triple glazed. Laminated inner, toughened outer pane. F679 F694 F705 F716 F736 F736 F799 F774 F785 F796 F816	Glazing         CK02         CK04         CK06         MK04         FK06         MK06           A° solar powered         Image: Aminated inner, toughened outer pane.         £656         £673         £687         £701         £726         £747           Triple glazed. Laminated inner, toughened outer pane. Rain noise reduction.         £741         £758         £772         £786         £811         £832           Triple glazed. Laminated inner, toughened outer pane. Anti-dew** and easy-to-clean coating.         £821         £838         £852         £866         £891         £912           Laminated inner, toughened outer pane. Rain noise reduction.         £679         £694         £705         £716         £736         £753           Triple glazed. Laminated inner, toughened outer pane. Rain noise reduction.         £679         £694         £705         £716         £736         £753           Triple glazed. Laminated inner, toughened outer pane.         £759         £774         £785         £796         £816         £833	Glazing         CK02         CK04         CK06         MK04         FK06         MK06         MK08           A° solar powered         B° solar powered	Glazing         CK02         CK04         CK06         MK04         FK06         MK06         MK08         UK04           A° solar powered           Ianne           Laminated inner, toughened outer pane.         £656         £673         £687         £701         £726         £747         £789         £856           Triple glazed. Laminated inner, toughened outer pane. Anti-dew** and easy-to-clean coating.         £741         £758         £772         £786         £811         £832         £874         £941           Laminated inner, toughened outer pane. Anti-dew** and easy-to-clean coating.         £821         £838         £852         £866         £891         £912         £954         £1,021           Laminated inner, toughened outer pane. Rain noise reduction.         £679         £694         £705         £716         £736         £753         £786         £840           Triple glazed. Laminated inner, toughened outer pane. Rain noise reduction.         £679         £694         £705         £716         £736         £753         £786         £840           Triple glazed. Laminated inner, toughened outer pane.         £759         £774         £785         £796         £816         £833         £866         £920	Glazing         CK02         CK04         CK06         MK04         FK06         MK06         MK08         UK04         PK08           A° solar powered         Image: Aminated inner, toughened outer pane.         £656         £673         £687         £701         £726         £747         £789         £856         £863           Triple glazed. Laminated inner, toughened outer pane. Anti-dew** and easy-to-clean coating.         £741         £758         £772         £786         £811         £832         £874         £941         -           Laminated inner, toughened outer pane. Anti-dew** and easy-to-clean coating.         £821         £838         £852         £866         £891         £912         £954         £1,021         £1,028           Laminated inner, toughened outer pane. Rain noise reduction.         £679         £694         £705         £716         £736         £753         £786         £840         -           Triple glazed. Laminated inner, toughened outer pane. Rain noise reduction.         £679         £694         £705         £716         £736         £753         £786         £840         -           Triple glazed. Laminated inner, toughened outer pane.         £759         £774         £785         £796         £816         £833	CK02   CK04   CK06   MK04   FK06   MK08   UK04   PK08   SK06   A° solar powered   SA° solar powered   SA	Glazing         CK02         CK04         CK06         MK04         FK06         MK06         MK08         UK04         PK08         SK06         PK10           A® solar powered         Laminated inner, toughened outer pane.         £656         £673         £687         £701         £726         £747         £789         £856         £863         £877         £891           Triple glazed. Laminated inner, toughened outer pane. Anti-dew** and easy-to-clean coating.         £741         £758         £772         £786         £811         £832         £874         £941         -         £962         £976           Laminated inner, toughened outer pane. Anti-dew** and easy-to-clean coating.         £821         £838         £852         £866         £891         £912         £954         £1,021 £1,028 £1,042 £1,056         £783           Triple glazed. Laminated inner, toughened outer pane. Rain noise reduction.         £679         £694         £705         £716         £736         £753         £786         £840         -         £857         £868           Triple glazed. Laminated inner, toughened outer pane. Rain noise reduction.         £679         £694         £705         £716         £736         £733         £786         £840         -         £857

- All roof windows have a delivery time of 2 days except '66' pane windows which are 7 days.
- Delivery time is in working days from receipt of orders placed before 4pm (UK) and 11.30am (NI).

\*GGU 006830 and GGL 206830 available May 2020. \*\*Anti-dew coating reduces number of hours external condensation is present.



### Solar powered

- All the same features as VELUX INTEGRA® electric roof windows, but powered by the sun.
- PV solar cell on external window frame requires some exposure to sunlight.



Solar powered roof windows



Rain sensor



Security and peace of mind



Ideal solution for out-of-reach areas

# SLOPING ROOF WINDOWS

### Benefits:

- Adding an additional fixed element underneath a sloping roof window will bring in even more daylight.
- Create the perfect combination for your space with a wide range of size and combination options (see p66 for available sizes).

### Roof pitch



Suitable for roof pitches between 15° and 90°.



# Sloping and fixed combinations

### Give your home its own unique character

Multiple VELUX roof windows create gorgeous, light-filled rooms. By combining VELUX roof windows, you can create panoramic views and bring in twice the daylight. If the pitch of your roof continues to the floor, you can extend your VELUX roof window by installing an additional window element, GIU (white polyurethane) or GIL (white painted) below. These bottom elements have a fixed sash that cannot be opened.

### Sloped additional elements

External frame size (nominal w x h) cm  Code Glazing  MK34  PK34  White polyurethane - fixed  For a maintenance-free white polyurethane finish additional roof window elements GIU can be installed below VELUX roof windows GGU and GPU-value 1.3 W/m²K  Laminated inner, toughened outer pane.  \$444 \$513  GIU 0066 U-value 1.0 W/m²K  Triple glazed. Laminated inner, toughened outer pane.  White painted - fixed  For a white painted combination additional roof window elements GIL can be installed below VELUX roof windows GGL and GPU-value 1.3 W/m²K  GIL 2070 U-value 1.3 W/m²K  Laminated inner, toughened outer pane.  \$4609 \$462  GIL 2066 U-value 1.0 W/m²K  Triple glazed. Laminated inner, toughened outer pane.  \$400 \$462  GIL 2066 U-value 1.0 W/m²K  Triple glazed. Laminated inner, toughened outer pane.  Anti-dew* and easy-to-clean coating.	•			
White polyurethane – fixed  For a maintenance-free white polyurethane finish additional roof window elements GIU can be installed below VELUX roof windows GGU and GPU.  GIU 0070 U-value 1.3 W/m²K  Laminated inner, toughened outer pane.  £444  £513  GIU 0066 U-value 1.0 W/m²K  Anti-dew* and easy-to-clean coating.  White painted – fixed  For a white painted combination additional roof window elements GIL can be installed below VELUX roof windows GGL and GPL.  GIL 2070 U-value 1.3 W/m²K  Laminated inner, toughened outer pane.  £400  £462  GIL 2066  Triple glazed. Laminated inner, toughened outer pane.	External frame size (nominal w x h)	ст	78 x 92	94 x 92
For a maintenance-free white polyure than efinish additional roof window elements GIU can be installed below VELUX roof windows GGU and GPU.  GIU 0070 U-value 1.3 W/m²K  Laminated inner, toughened outer pane.  £444 £513  GIU 0066 U-value 1.0 W/m²K  Triple glazed. Laminated inner, toughened outer pane. Anti-dew* and easy-to-clean coating.  White painted – fixed  For a white painted combination additional roof window elements GIL can be installed below VELUX roof windows GGL and GPL.  GIL 2070 U-value 1.3 W/m²K  Laminated inner, toughened outer pane.  £400 £462  GIL 2066  Triple glazed. Laminated inner, toughened outer pane.	Code	Glazing	MK34	PK34
GIU 0070 U-value 1.3 W/m²K Laminated inner, toughened outer pane.  £444 £513  GIU 0066 U-value 1.0 W/m²K Triple glazed. Laminated inner, toughened outer pane. Anti-dew* and easy-to-clean coating.  White painted – fixed  For a white painted combination additional roof window elements GIL can be installed below VELUX roof windows GGL and GPL.  GIL 2070 U-value 1.3 W/m²K Laminated inner, toughened outer pane.  £400 £462  GIL 2066 Triple glazed. Laminated inner, toughened outer pane.	White polyurethane – fixed			
U-value 1.3 W/m²K  GIU 0066 U-value 1.0 W/m²K  Triple glazed. Laminated inner, toughened outer pane.  #609  #678  White painted – fixed  For a white painted combination additional roof window elements GIL can be installed below VELUX roof windows GGL and GPL.  GIL 2070 U-value 1.3 W/m²K  Laminated inner, toughened outer pane.  #400  #462  GIL 2066  Triple glazed. Laminated inner, toughened outer pane.  #565  #6677	For a maintenance-free white po	olyurethane finish additional roof window elements GIU can be installed below VELUX roof window	vs GGU and GP	U.
U-value 1.0 W/m²K  Anti-dew* and easy-to-clean coating.  White painted – fixed  For a white painted combination additional roof window elements GIL can be installed below VELUX roof windows GGL and GPL.  GIL 2070  U-value 1.3 W/m²K  Laminated inner, toughened outer pane.  £400  £462  GIL 2066  Triple glazed. Laminated inner, toughened outer pane.		Laminated inner, toughened outer pane.	£444	£513
For a white painted combination additional roof window elements GIL can be installed below VELUX roof windows GGL and GPL.  GIL 2070 U-value 1.3 W/m²K Laminated inner, toughened outer pane.  £400 £462 GIL 2066 Triple glazed. Laminated inner, toughened outer pane.  £565 £627			£609	£678
GIL 2070 U-value 1.3 W/m²K  Laminated inner, toughened outer pane.  £400 £462  GIL 2066  Triple glazed. Laminated inner, toughened outer pane.  £565 £627	White painted – fixed			
U-value 1.3 W/m²K  Caminated inner, toughened outer pane.  £400 £462  GIL 2066  Triple glazed. Laminated inner, toughened outer pane.  £565 £627	For a white painted combinatio	n additional roof window elements GIL can be installed below VELUX roof windows GGL and GPI	L.	
+661		Laminated inner, toughened outer pane.	£400	£462
	***		£565	£627

*Anti-dew coating reduces number of hours external conde	oncation is prosont
"Anti-dew coating reduces number of nours external conde	erisation is present.

		MK04	MK06	MK08	PKUS	Hab
Flashings – singl	le	MK34	MK34	MK34	PK34	PK34
External frame size (nomi	nal w x h) cm	78 x 190	78 x 210	78 x 232	94 x 232	94 x 252
Code	Description	MK04	MK06	MK08	PK08	PK10
EDL S0121	Single installation for slate up to 8mm thick.	£105	£108	£113	£121	£123
EDW S0121	Single installation for tiles up to 120mm in profile.	£105	£108	£113	£121	£123

- ► All roof windows and flashings have a delivery time of 7 days.
- Delivery time is in working days from receipt of orders placed before 4pm (UK) and 11.30am (NI).





### Benefit:

 Ideal for one and a half-storey properties.

### Roof pitch

18mm gap



Suitable for roof pitches between 15° and 55°.

# Sloping and vertical combinations

Combine sloping and vertical white polyurethane or white painted roof windows to expand your view and increase daylight. Our VFA and VFB side-hung vertical elements for tilt-and-turn opening come with opening restrictor for enhanced safety.

### Vertical elements

External frame size (nominal w x h	n) cm	78 x 60	78 x 95
Code	Glazing	MK31	MK35
White polyurethane – fixed			
<b>VIU 0070</b> U-value 1.3 W/m²K	Laminated inner, toughened outer pane.	£415	£450
<b>VIU 0066</b> U-value 1.0 W/m²K	Triple glazed. Laminated inner, toughened outer pane. Anti-dew* and easy-to-clean coating.	£580	£615
White painted – bottom-hun	g opening inwards		
<b>VFE 2070</b> U-value 1.3 W/m²K	Laminated inner, toughened outer pane.	£415	£450
VFE 2066 U-value 1.0 W/m²K	Triple glazed. Laminated inner, toughened outer pane. Anti-dew* and easy-to-clean coating.	£580	£615
White painted – tilt-and-turn	1		
<b>VFA 2070</b> U-value 1.3 W/m²K	Left-hung. Laminated inner, toughened outer pane.	-	£450
<b>VFB 2070</b> U-value 1.3 W/m²K	Right-hung. Laminated inner, toughened outer pane.	-	£450

 $\hbox{*}Anti-dew\ coating\ reduces\ number\ of\ hours\ external\ condensation\ is\ present.}$ 

Flashings				
External frame size (nomina	al w x h) cm	78 x 98	78 x 118	78 x140
Code	Description	MK04	MK06	МК08
EFL 0012	Single installation, for slate up to 8mm thick.	£104	£109	£116
EFW 0012	Single installation, for tiles up to 120mm in profile.	£104	£109	£116
EFL 0022B	Twin installation, for slate up to 8mm thick.	£208	£218	£233
EFW 0022B	Twin installation, for tiles up to 120mm in profile.	£208	£218	£233

### Internal trimmer – white

Code	Description			
EBY W10 2100	18mm gap adjustable trimmer (x1 for twin installation, x2 for triple installation). White painted.	-	-	£384

- All roof windows, single flashing and trimmers have a delivery time between 2-7 days.
- Delivery time is in working days from receipt of orders placed before 4pm (UK) and 11.30am (NI).

# **SLOPING ROOF WINDOWS**

# What does a conservation package include?

- Roof window with pre-fitted glazing bar.
- Laminated safety glazing as standard.
- Insulation collar and underfelt collar provided for a weathertight and energy efficient installation.









Suitable for roof pitches between 20° and 65°.

# **VELUX** conservation roof windows

### For traditional buildings

When planning dictates that a window of traditional external appearance is required, conservation roof windows should be considered. All of our conservation roof windows have the same technical features of a VELUX roof window but in a traditional black conservation style.

Please visit **velux.co.uk/onlinebrochure** for information on how to create your own grey conservation package.

- Available in either centre-pivot or top-hung.
- Black external profiles and glazing bar.
- RAL colour 9005.
- Recessed installation for slate and tiled roofs.
- Top-hung roof windows listed below are suitable for emergency escape.
- Other sizes and glazing options available contact us for further information.

### Conservation roof windows

External frame size	(nominal w x h) cm	55 x 98	55 x 118	66 x 118	78 x 118	78 x 140	134 x 98
Code	Description	СК04	СК06	FK06	MK06	MK08	UK04
Centre-pivot wh	ite painted						
<b>GGL SD5N2</b> U-value 1.3 W/m²K	$GGL\ 2570\ roof\ window\ +\ EDN\ recessed\ flashing\ for\ slate\ up\ to\ 8mm\ thick\ (min\ 20^{\circ}\ roof\ pitch).$	£484	£502	£555	£584	£629	£732
<b>GGL SD5P2</b> U-value 1.3 W/m²K	${\it GGL2570roofwindow+EDPflashingforplaintilesupto14mmthick(min25^{\circ}roofpitch)}.$	£426	£442	£491	£517	£558	£652
<b>GGL SD5W2</b> U-value 1.3 W/m²K	${\sf GGL2570roofwindow+EDWflashingfortilesupto120mminprofile(min15^{\circ}roofpitch)}.$	£426	£442	£491	£517	£558	£652
<b>GGL SD5J2</b> U-value 1.3 W/m²K	GGL 2570 roof window + EDJ recessed flashing for tiles up to 90mm in profile (min 20° roof pitch).	£484	£502	£555	£584	£629	£732
	painted. For roof pitches of 55°-75°, please specify special springs when orderin						
<b>GPL SD5N2</b> U-value 1.3 W/m²K	GPL 2570 roof window + EDN recessed flashing for slate up to 8mm thick (min 20° roof pitch).	-	-	-	-	£763	-
<b>GPL SD5P2</b> U-value 1.3 W/m²K	GPL 2570 roof window + EDP flashing for plain tiles up to 14mm thick (min 25° roof pitch).	-	-	-	-	£692	-
<b>GPL SD5W2</b> U-value 1.3 W/m²K	$\label{eq:GPL2570} \text{GPL 2570 roof window} + \text{EDW flashing for tiles up to 120mm in profile (min 15° roof pitch)}.$	-	-	-	-	£692	-
<b>GPL SD5J2</b> U-value 1.3 W/m²K	GPL 2570 roof window + EDJ recessed flashing for tiles up to 90mm in profile (min 20° roof pitch).	-	-	-	-	£763	-

- ▶ All roof windows have a delivery time of 2 days.
- Delivery time is in working days from receipt of orders placed before 4pm (UK) and 11.30am (NI).

# Rooflights for uninhabited spaces

### Rooflights

- Frame and integrated flashing made of maintenance-free polyurethane.
- Operated using a handle with three ventilation positions.
- Extruded aluminium sash which can be hinged on both sides, opening to an angle of 90°.
- Opening restrictor that engages at 90° only.
- Black internal and external finish.

### Uninhabited spaces

Our rooflights are designed in such a way that you have the opportunity to bring light into uninhabited spaces. It is not advisable to use these rooflights in habitable rooms due to their thermal performance.



Rooflights for uni	nhabited spaces		
External frame size (nomina	lwxh)cm	54 x 83	46 x 61
Code	Description		
<b>GVT 103 0059Z</b> U-value 3.1 W/m²K	Side-hung outward-opening rooflight.	£192	-
GVK 0000Z U-value 5.1 W/m²K	Side-hung outward-opening rooflight.	-	£141

- ▶ All rooflights have a delivery time of 2 days.
- Delivery time is in working days from receipt of orders placed before 4pm (UK) and 11.30am (NI).



For replacement glazing options please visit: velux.co.uk/ onlinebrochure

# Replacing and upgrading roof windows

Let in more daylight, create more comfort and increase energy efficiency

### Quick and simple

- Minimal disruption as roof windows are replaced in the existing aperture.
- Replacement installation can typically be finished in a day.
- Work can usually be carried out from the inside.

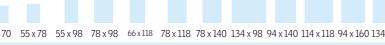
### Always improving

- Improved thermal performance and sound reduction for greater comfort.
- Larger glazing areas allowing more daylight in.
- Upgrade to a white finish or VELUX INTEGRA® electric or solar powered roof window.
- Add a solar powered conversion kit to your existing manual roof window for automation.

# Save time and money with VELUX replacement flashings

• EL and EW single replacement flashings allow old roof windows manufactured before April 2001 to be replaced without disturbing the interior finish of the room.

### Replacement roof window flashings



Code	Description	CK01	CK02	CK04	MK04	FK06	MK06	MK08	UK04	PK08	SK06	PK10	UK08
For replacing single roof windows installed before April 2001. (Window size to be replaced shown in brackets.)		(9)	(102)	(6)	(304) (1)	(206)	(306) (14)	(308)	(804) (7)	(408)	(606) (4)	(410) (3)	(808)
EL 0000	For slate up to 8mm thick.	£62	-	£64	£72	-	£75	£80	£95	£90	£89	£93	£102
EW 0000	For tiles up to 120mm thick.	£62	-	£64	£72	-	£75	£80	£95	£90	£89	£93	£102
ELX 0000	Adaptor flashing for combinations. Also for use in conjunction with EDL & EDW.	£55		£56	£63	-	£66	£71	£83	£79	£78	£81	£89

- ▶ EL 0000 and EW 0000 have a delivery time of 2 days.
- All other replacement flashings have a delivery time of 7 days.
- Delivery time is in working days from receipt of orders placed before 4pm (UK) and 11.30am (NI).

### Solar powered conversion kits

Code	Description	
KSX 100	Conversion kit to upgrade to full VELUX INTEGRA® solar powered functionality of GGU or GGL centre-pivot roof windows manufactured between April 1986 and January 2014 (includes rain sensor). Not compatible with M27, P25 and 425.	£235
KSX 100K	Conversion kit to upgrade to full VELUX INTEGRA® solar powered functionality of GGU or GGL centre-pivot roof windows manufactured after February 2014 (includes rain sensor). Not compatible with CK01, CK02, MK27, PK25 and SK01.	£235

▶ All conversion kits have a delivery time of 2 days.

# **Installation products**

Building regulations relating to insulation and air-tightness of roof window installations have become more stringent. We have not only developed a range of installation products to help make it quick and easy for you to be compliant, but also offers increased energy efficiency.



### Vapour barrier – BBX

- Helps prevent condensation from forming in the roof structure.
- A fully welded rubber gasket with a double pressure seal guarantees speedy installation and a vapour and air tight solution.
- Reinforced corners for extra security against perforation.



### Insulation collar - BDX

- Insulates around the roof window frame, reducing heat loss and eliminating cold bridges.
- Supplied with BFX underfelt collar.
- · Click fittings ensure fast and accurate assembly.



### Underfelt collar – BFX

- · Ensures a weathertight seal between the roof window and the roof.
- Made from diffusion open material to minimise risk of condensation.
- Comes with transverse drainage gutter to lead water away from the head of the roof window if a tile or slate is broken above the window.




### Flashir

- Marries the roof window to the roofing material and ensures a weathertight seal.
- Standard VELUX flashings are compatible with VELUX installation products.

Installatio	n products												
External frame	size (nominal w x h) cm	55 x 78	55 x 98	55 x 118	78 x 98	66 x 118	78 x 118	78 x 140	134 x 98	94 x 140	114 x 118	94 x 160	134 x 140
Code	Description	СК02	СК04	СК06	MK04	FK06	MK06	MK08	UK04	PK08	SK06	PK10	UK08
BBX 0000	Vapour barrier.	£22	£23	£24	£24	£24	£25	£27	£28	£28	£28	£29	£30
BDX 2000	Insulation collar for EDL / EDW / EDP (also includes BFX underfelt collar).	£30	£31	£33	£34	£34	£35	£37	£39	£38	£39	£40	£42
BDX 2011	Insulation collar for EBL / EBW / EBP twin installations (18mm gap).	£61	£63	£65	£68	£68	£71	£74	£78	£77	£78	£80	£84
BDX 2011E	Insulation collar for EKL / EKW and EKP coupled installations (100mm gap).	£61	£63	£65	£68	£68	£71	£74	£78	£77	£78	£80	£84
BFX 1000	Underfelt collar and transverse drainage gutter.	£21	£22	£23	£23	£23	£24	£26	£27	£27	£27	£28	£29

- ▶ All installation products have a delivery time of 2 days.
- Delivery time is in working days from receipt of orders placed before 4pm (UK) and 11.30am (NI).







## Roof pitch



Pitched roof

0°-15° Flat roof sun tunnel



# **VELUX** sun tunnels

Natural daylight where you never thought it could be achieved. Ideal for windowless bathrooms, hallways and walk-in wardrobes.

### Rigid sun tunnels for pitched roof

- · Rigid tunnels are recommended for maximum daylight.
- Recommended tunnel length 0.9-6m.
- 1.7m tunnel supplied (ZTR extensions are available).
- · Available in 10 and 14 inch diameter.

Sun tunnels

External frame size (nominal w x h) cm

### Flexible sun tunnels for pitched roof

- Flexible sun tunnels should be used where a rigid tunnel is not suitable.
- Recommended tunnel length 1.5m.
- 2m tunnel supplied.

### Flat roof sun tunnels

- Available in flexible.
- Supplied with PVC kerb and polycarbonate dome.
- Recommended tunnel length 0.2 0.9m.
- 0.9m tunnel supplied.

Tunnel diameter 10" / 25cm





46 x 46 (60 x 60 for TCF)

Code	Description	10"	14"
Rigid sun tunnels			
TWR 0K10 2010	10" diameter rigid tunnel for tiles up to 120mm in profile.	£290	-
TLR 0K10 2010	10" diameter rigid tunnel for slate up to 8mm thick.	£290	-
TWR 0K14 2010	14" diameter rigid tunnel for tiles up to 120mm in profile.	-	£333
TLR 0K14 2010	14" diameter rigid tunnel for slate up to 8mm thick.	-	£333
Flexible sun tunnels			
TWF 0K14 2010	14" diameter flexible tunnel for tiles up to 120mm in profile.	-	£290
TLF 0K14 2010	14" diameter flexible tunnel for slate up to 8mm thick.	-	£290
Flat roof sun tunnels			
TCF 0K14 1010	14" diameter flat roof flexible tunnel with polycarbonate cover.	-	£350
Accessories			
ZTR 0K10 0062	600mm extension section for 10" rigid diameter sun tunnel.	£62	-
ZTR 0K14 0062	600mm extension section for 14" rigid diameter sun tunnel.	-	£62
ZTR 0K14 0124	$1,\!200 mmextensionsectionfor14''rigiddiametersuntunnel.$	-	£119
ZTL 014	$Low-energy\ light\ kit\ for\ 10"\ and\ 14", fits\ inside\ tunnel, requires\ mains\ connection.\ Bulb\ supplied.$	-	£79

All sun tunnels and accessories have a delivery time of 2 days.

Delivery time is in working days from receipt of orders placed before 4pm (UK) and 11.30am (NI).

### Roof pitch



Suitable for roof pitches between 15° and 90°.

# Smoke ventilation systems

### Smoke ventilation system for pitched roofs

External frame size (nominal w x h) cm

114 x 118 134 x 140 Description SK06 **UK08** 

Packages include: Single electrically operated GGU white polyurethane roof window with laminated inner pane for additional safety, 1 smoke sensor, 1 break glass point, 1 wall control (KFX 210) and suitable flashing. Additional smoke sensors and break glass units can be

<b>GGU SDOL140</b> U-value 1.3 W/m²K	GGU 0070 roof window + flashings for slate up to 8mm thick.	£1,666	£1,765
<b>GGU SDOW140</b> U-value 1.3 W/m²K	GGU 0070 roof window + flashings for tiles up to 120mm in profile.	£1,666	£1,765
KFD 0000	Wind deflector (for compliance to aerodynamic smoke ventilation requirements).	£491	£553

Available for 1m<sup>2</sup> (SKO6 size) or 1.5m<sup>2</sup> (UKO8 size) of smoke-free ventilation area.

- For geometric smoke ventilation, our systems are tested and certified to EN ISO 12101-2 for roof pitches between 15-90°.
- For aerodynamic smoke ventilation, our systems are tested and certified to EN ISO 12101-2 for roof pitches between 15-60°.
- Comes with laminated inner pane for additional safety.
- System can be upgraded to comply with aerodynamic smoke ventilation requirements by the inclusion of the optional KFD external wind deflector.

118 x 118

138 x 138

· Other sizes available, contact us for further information.





0°-15°

Roof pitch

When ordering your flat roof window, please ensure you orde a base unit (CSP) and compatible

### Flat roof smoke ventilation

External frame size (nominal w x h) cm

Structural opening	g size (nominal w x h) cm	100 x 100	120 x 120	
Code	Description	100100	120120	
CSP 1073Q	Smoke vent base. Compatible with polycarbonate dome top covers only.	£1,608	£1,962	
ISD 0010	Clear polycarbonate dome.	£266	£346	
ISD 0110	Obscure polycarbonate dome.	£266	£346	
Accessories				
KFC 210	Control system for operation of 4 pitched roof windows			£611


ISD 0110	Obscure polycarbonate dome.	£266	£346	
Accessories				
KFC 210	$Controlsystemforoperationof4pitchedroofwindows\\ or1flatroofwindow.$			£611
KFC 220	Control system for operation of 8 pitched roof windows or 2 flat roof windows.			£791
KFA 100	Smoke sensor.			£75
KFK 100	Break glass unit.			£74

- ▶ All smoke ventilation products have a delivery time of 2 days except KFD 0000 which are 7 days.
- ▶ All roof windows have a delivery time of 2 days.
- Delivery time is in working days from receipt of orders placed before 4pm (UK) and 11.30am (NI).



Innovative solution for a flat roof where smoke ventilation is required. Available for 0.88m2 (100x100cm) or 1.30m2 (120 x120cm) of smoke-free ventilation area.

- Double-glazed window with protective polycarbonate cover.
- AA fire rated.
- Tested and certified to EN ISO 12101-2.
- · Smoke sensors, control systems and break glass units to be purchased separately.



### Compatibility

To find out more about the compatibility of roofing materials, flashings and different installations (such as thatch and interlocking slate tile), please go to **velux.co.uk/flashings** 

Opening sizes depend on the flashings used. Instructions available online.

# Flashings

We provide a range of flashing options to suit your roofing material.


The information below will help you to select the most appropriate flashings for your installation.



- Recessed flashings for installing roof windows into slate up to 8mm thick.
- EDN 2000 Includes BDX 2000F insulation package as standard.
- Not for interlocking slate.



- Flashings for installing roof windows into slate up to 8mm thick.
- Not for interlocking slate.
   See EDW for details.



- Recessed flashings for installing roof windows into flat or profiled roofing material up to 90mm in profile.
- EDJ 2000 Includes BDX 2000F insulation package as standard.



- Flashings for installing roof windows into flat or profiled roofing material up to 120mm in profile.
- Also for interlocking slate, thatch and profiled sheeting.
- Our EDW flashing suits virtually every installation and supersedes EDZ as our standard tile flashing.



- Flashing for installing roof windows into flat tiles between 15mm-40mm in thickness.
- Perfectly designed for flat tiles providing a neater finish.



- Flashings for installing roof windows into plain tiles (max length 300mm).
- Maximum thickness of 14mm.

# Recessed and standard flashings









Featured: EDJ recessed tile installation.

Recessed flashings

Recessed flashings provide a sleek and streamlined finish as the roof window is installed deeper into the roof structure (see image above), meaning that less of the roof window protrudes above the roofline. We recommend BDX insulation collar and BFX underfelt collar, included in EDN and EDJ 2000, for optimum energy efficiency.

Recessed installation height – install the brackets at the sides of the roof window frame, at the blue line level.

 $\label{thm:continuous} Featured: EDW standard tile installation.$ 

Standard roof window flashings

We provide a range of flashing options to suit your roofing material. The table below will help you to select the most appropriate flashings.

Standard installation height – install the brackets at the top and the bottom of the window frame, at the red line level.

EDN, EDJ, EDL, EDW and EDT 2000 variants come with installation products included.

### Recessed flashings

Necesseu	Hashings												
External frame s	size (nominal w x h) cm	55 x 78	55 x 98	55 x 118	78 x 98	66 x 118	78 x 118	78 x 140	134 x 98	94 x 140	114 x 118	94 x 160	134 x 140
Code	Description	CK02	СК04	CK06	MK04	FK06	MK06	MK08	UK04	PK08	SK06	PK10	UK08
Recessed flash	nings including installation products	(BDX 20	00F)										
EDN 2000	For recessed installation in slate up to 8mm thick. Roof pitch 20°-90°.	£132	£136	£148	£151	£151	£157	£167	£189	£181	£181	£188	£203
EDJ 2000	For recessed installation in tiles up to 90mm in profile. Roof pitch 20°-90°.	£132	£136	£142	£151	£151	£157	£167	£189	£181	£181	£188	£203
Recessed flash	nings not including installation prod	ucts											
EDN 0000	For recessed installation in slate up to 8mm thick. Roof pitch 20°-90°.	£82	£84	£88	£95	£95	£99	£106	£125	£118	£117	£122	£134
EDJ 0000	For recessed installation in tiles up to 90mm in profile. Roof pitch 20°-90°.	£82	£84	£88	£95	£95	£99	£106	£125	£118	£117	£122	£134


### Standard flashings


Stariuaru	Hashings												
Code	Description	CK02	СК04	CK06	MK04	FK06	MK06	MK08	UK04	PK08	SK06	PK10	UK08
Standard flas	standard flashings including installation products (BDX 2000)												
EDL 2000	For slate up to 8mm thick. Roof pitch 15°-90°.	£81	£83	£87	£92	£92	£96	£103	£116	£111	£111	£115	£124
EDW 2000	For tiles up to 120mm in profile. Roof pitch 15°-90°.	£81	£83	£87	£92	£92	£96	£103	£116	£111	£111	£115	£124
EDT 2000	For flat tiles tiles between 15mm - 40mm. Roof pitch 20°-90°.	£84	£86	£90	£95	£95	£99	£105	£120	£115	£115	£119	£129
Standard flas	hings not including installation produ	ucts											
EDL 0000	For slate up to 8mm thick. Roof pitch 15°-90°.	£55	£56	£59	£63	£63	£66	£71	£83	£79	£78	£81	£89
EDW 0000	For tiles up to 120mm in profile. Roof pitch 15°-90°.	£55	£56	£59	£63	£63	£66	£71	£83	£79	£78	£81	£89
EDP 0000	For plain tiles up to 14mm thick. Roof pitch 25°-90°.	£55	£56	£59	£63	£63	£66	£71	£83	£79	£78	£81	£89
EDT 0000	For flat tiles between 15mm - 40mm. Roof pitch 20°-90°.	£58	£59	£62	£66	£66	£69	£74	£87	£83	£82	£85	£94

- ▶ All flashings have a delivery time of 2 days.
- Delivery time is in working days from receipt of orders placed before 4pm (UK) and 11.30am (NI).
- Flashing colour NCS: S 7500-N. (Nearest RAL: 7043). Flashings also available in titanium zinc, copper and a wide range of colours to match the roof window finish. See twin and combination flashings on page 44.











Twin and combination flashings

	inal w x h) cm	55 x 78 55 x 98	110	78 x 98	118	118	140	98	140	118	160
Code	Description	CK02 CK04	CKU	MKU4	FKU6	MKU6	MKU8	UKU4	PKU8	SKU6	PKI
EKN 0021E Coupled Recessed	Side by side with 100mm gap for slate up to 8mm thick.	£206 £210	£220	£236	£236	£248	£266	£312	£296	£294	£30
EKJ 0021E Coupled Recessed	Side by side with 100mm gap for tiles with max. profile 90mm.	£206 £210	£220	£236	£236	£248	£266	£312	£296	£294	£30
Code	Description	CK02 CK04	СКО	MK04	FK06	MK06	MK08	UK04	PK08	SK06	PK1
EBL 0021B Twin	Side by side with 18mm gap for slate up to 8mm thick.	£123 £126	£132	£142	£142	£149	£159	£187	£177	£176	£18
EBW 0021B Twin	Side by side with 18mm gap for tiles with a max. profile 120mm.	£123 £126	£132	£142	£142	£149	£159	£187	£177	£176	£18
EBP 0021B Twin	Side by side with 18mm gap for plain tiles up to 14mm thick.	£123 £126	£132	£142	£142	£149	£159	£187	£177	£176	£18
EBL 0021C Twin	Side by side with 50mm gap for slate up to 8mm thick.	£123 £126	£132	2 -	-	-	-	-	-	£176	-
EBW 0021C Twin	Side by side with 50mm gap for tiles with a max. profile 120mm.	£123 £126	£132	£142	£142	£149	£159	-	£177	£176	£18
EKL 0021E Coupled	Side by side with 100mm gap for slate up to 8mm thick.	£126 £129	£135	£145	£145	£152	£162	£191	£181	£180	£18
EKW 0021E Coupled	Side by side with 100mm gap for tiles with a max. profile 120mm.	£126 £129	£135	£145	£145	£152	£162	£191	£181	£180	£18
EKP 0021E Coupled	Side by side with 100mm gap for plain tiles up to 14mm thick.	£126 £129	£135	£145	£145	£152	£162	£191	£181	£180	£18
EKL S0122 Duo	Above/below with 100mm gap for slate up to 8mm thick.	£137 £140	£147	£157	£157	£165	£176	£207	£197	£195	£20
EKW S0122 Duo	Above/below with 100mm gap for tiles with a max. profile 120mm.	£137 £140	£147	£157	£157	£165	£176	£207	£197	£195	£20
EKL S0312 Triple	Side by side with 100mm gap for slate up to 8mm thick.	£189 £193	£202	£217	£217	£228	£243	£287	£272	£270	£28
EKW S0312 Triple	Side by side with 100mm gap for tiles with a max. profile 120mm.	£189 £193	£202	£217	£217	£228	£243	£287	£272	£270	£28
EKL S0222 Quattro	Group of 4 with 100mm gap for slate up to 8mm thick.	£290 £297	£311	£333	£333	£350	£372	£439	£417	£414	£42
EKW S0222 Quattro	Group of 4 with 100mm gap for tiles with a max, profile 120mm.	£290 £297	£311	£333	£333	£350	£372	£439	£417	£414	£42

- ▶ Delivery time for all coupled flashings is 2 days except coupled recessed flashings which are 7 days. All other flashings have a delivery time of 7 days except EBP 0021B which is 11 days.
- Delivery time is in working days from receipt of orders placed before 4pm (UK) and 11.30am (NI).
- Flashing colour NCS: S 7500-N. (Nearest RAL colour: 7043). Twin and combination flashings are also available in titanium zinc, copper and a wide range of colours to match the roof window finish.
- Other recessed combination flashing options are available and subject to lead times. Contact our customer support team for details on recessed Triple and Quattro options.

### Support trimmers

- VELUX support trimmers provide structural support and also a harmonious finish.
- Available in white or pine to match the roof windows.
- Available in three different lengths.
- The EBY is used for frame gaps of 18mm between the roof windows and the EKY for 100mm gaps.







Support trimmer fo	r 18mm frame gap – white	roof windows
EBY W20 2000	2,000mm long.	£139
EBY W27 2000	2,700mm long.	£164
EBY W35 2000	3,500mm long.	£195
Support trimmer fo	r 100mm frame gap – whit	e roof windows
EKY W20 2000	2,000mm long.	£232
EKY W27 2000	2,700mm long.	£274
EKY W35 2000	3,500mm long.	£325

Support trimmer for 18mm frame gap – pine roof windows								
EBY W20 3000	2,000mm long.	£139						
EBY W27 3000	2,700mm long.	£164						
EBY W35 3000	3,500mm long.	£195						
Support trimmer fo	r 100mm frame gap – pine	roof windows						
EKY W20 3000	2,000mm long.	£232						
EKY W27 3000	2,700mm long.	£274						
EKY W35 3000	3,500mm long.	£325						

Roof window profile set

- ▶ Roof window profile sets have a delivery time of 2 days.
- Delivery time is in working days from receipt of orders placed before 4pm (UK) and 11.30am (NI).

(For use with	on-site flashing)												
External frame size (n	ominal w x h) cm	55 x 78	55 x 98	55 x 118	78 x 98	66 x 118	78 x 118	78 x 140	134 x 98	94 x 140	114 x 118	94 x 160	134 x 140
Code		CK02	СК04	СК06	MK04	FK06	MK06	MK08	UK04	PK08	SK06	PK10	UK08
ZWC 0000T	Click-on external window profiles and special head flashings.	£22	£23	£23	£24	£25	£26	£27	£30	£30	£31	£31	£34
Support trimme	rs have a delivery time of 2-7 days												

### Benefits:

- Elegant solution for externally visible installations.
- Glass-to-edge construction allows for a clear, uninterrupted view.
- Low maintenance due to curved glass allowing rain to run off.
- Choose the electrically-vented base unit with VELUX INTEGRA® for comfortable, automated operation.



### Benefits:

- It comprises of a maintenancefree PVC framework and lacquered aluminium cladding.
- Highly energy efficient, our high-performance insulation is integrated into the frame to give the best possible protection against heat loss.



Suitable for roof pitches between 2° and 15°.

### Roof pitch



Suitable for roof pitches between 0° and 15°.

# VELUX curved glass rooflights

## The stylish solution

This rooflight has a unique curved glass surface that lets in more daylight and stands out externally as a modern addition to roof surfaces. Combining a curved glass top cover with either an electrically operated base unit or a fixed base unit will give you a value of 0.72 Urc, ref300.









# VELUX flat glass rooflights Convenience and high performance

Select your

top cover and

base unit to

configure your

flat roof

window

Special consideration should be given for applications below roof pitch 5°: If installed below 5°, there is an increased risk of water, dirt and debris standing on the glass. Combining a flat glass top cover with either an electrically operated base unit or a





£196

£45

£225

£52

£217

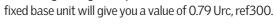
£50





Curved glas	ss rooflight								
External frame size Structural openings	including kerb (nominal w x h) cm s (nominal w x h) cm	78 x 78 60 x 60	78 x 108 60 x 90	98 x 98 80 x 80	108 x 108 90 x 90	118 x 118 100 x 100	108 x 138 90 x 120	138 x 138 120 x 120	118 x 168 100 x 150
Code	Description	060060	060090	080080	090090	100100	090120	120120	100150
CHOOSE A TOP	COVER								
ISD 1093	Curved glass top cover.	£397	£425	£447	£514	£559	£592	£726	£737
NOW CHOOSE	A BASE, EITHER FIXED OR VELUX INTEGRA®								
Fixed									
CFP 0073QV	Fixed flat roof window base with double glazed insulating glass unit featuring laminated inner pane for safety.	£285	£306	£322	£370	£402	£426	£490	£515
VELUX INTEGR	A®								
CVP0673QV	Electrically operated flat roof window base with double glazed insulating glass unit featuring laminated inner pane for safety.	£700	£721	£737	£785	£817	£841	£905	£930
Accessories									
ZCE 0015	$\label{thm:extension} Extensionkerb150mm(forwarmroofinstallationsonly).$	£169	£178	£180	£188	£194	£196	£217	£225
ZZZ 210	Frame fixing kit for roof material.	£39	£41	£41	£43	£45	£45	£50	£52

- ▶ All roof windows have a delivery time of 2 days.
- Delivery time is in working days from receipt of orders placed before 4pm (UK) and 11.30am (NI).



Flat glass rooflight

ZCE 0015

ZZZ 210

External frame size Structural openings	including kerb (nominal w x h) cm (nominal w x h) cm	78 x 78 60 x 60	78 x 108 60 x 90	98 x 98 80 x 80	108 x 108 90 x 90	118 x 118 100 x 100	108 x 138 90 x 120	138 x 138 120 x 120	118 x 168 100 x 150
Code	Description	060060	060090	080080	090090	100100	090120	120120	100150
CHOOSE A TOP	COVER								
ISD 2093	Flat glass top cover.	£310	£332	£349	£401	£436	£462	£567	£576
NOW CHOOSE	A BASE, EITHER FIXED OR VELUX INTEGRA®								
Fixed									
CFP 0073QV	Fixed flat roof window base with double glazed insulating glass unit featuring laminated inner pane for safety.	£285	£306	£322	£370	£402	£426	£490	£515
VELUX INTEGR									
CVP 0673QV	Electrically operated flat roof window base with double glazed insulating glass unit featuring laminated inner pane for safety.	£700	£721	£737	£785	£817	£841	£905	£930

£169

£39

£180

£41

£178

£41

£188

£43

£45

All roof windows have a delivery time of 2 days.

Frame fixing kit for roof material.

Delivery time is in working days from receipt of orders placed before 4pm (UK) and 11.30am (NI).

Extension kerb 150mm (for warm roof installations only).



# **VELUX flat roof domes**

**U-VALUES** 

Combining a polycarbonate

operated base unit or a fixed

base unit will give you a value

of 0.72 Urc, ref300.

dome with either an electrically

Roof pitch



Suitable for roof pitches between 0° and 15°.

### 1. CHOOSE YOUR DOME





### CLEAR DOME

- Clear view to the outside.
- Provides maximum daylight.
- Scratch resistant.

### OPAQUE DOME

- Hazed transparency for full privacy.
- Provides good levels of daylight.
- Scratch resistant.

### 2. NOW CHOOSE A BASE UNIT



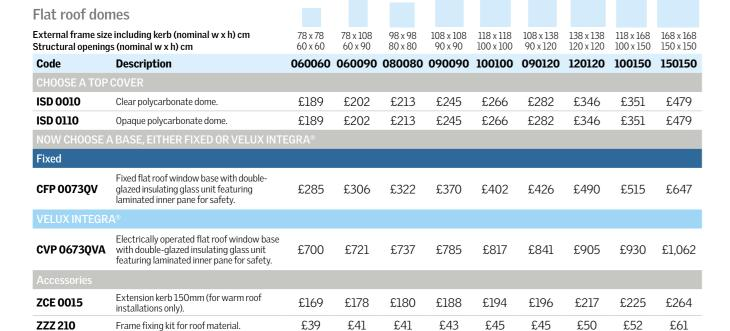


# ELECTRICALLY VENTED BASE UNIT (CVP)

- High-insulated PVC sash construction.
- 2-layer low-energy pane.
- Laminated pane on the inside.
- Openable construction.
- VELUX INTEGRA® convenient operation.
- Integrated rain sensor for automatic closing during rain.

# FIXED BASE UNIT (CFP)

- High-insulated PVC sash construction.
- 2-layer low-energy pane.
- Laminated pane.



- ▶ All roof windows have a delivery time of 2 days.
- Delivery time is in working days from receipt of orders placed before 4pm (UK) and 11.30am (NI).



### Benefits:

- Excellent insulating value and sound reduction.
- Provides an ideal flat roof exit solution.
- Opening angle of approximately 60°.

Roof pitch



Suitable for roof pitches between 0° and 15°.

# VELUX flat roof domes – access and emergency escape

- Manually operated flat roof exit solution.
- · Double-glazed roof window with polycarbonate cover.
- Clear or opaque polycarbonate cover.
- Note: this product is not compatible with VELUX flat roof blinds FMG, FMK and MSG.



Access and em	nergency escape			
External frame size in Structural openings (ı	cluding kerb (nominal w x h) cm nominal w x h) cm	118 x 118 100 x 100	108 x 138 90 x 120	138 x 138 120 x 120
Code	Description	100100	090120	120120
ISD 0010	Clear polycarbonate dome.	£266	£282	£346
ISD 0110	Opaque polycarbonate dome.	£266	£282	£346
Access and emerge	ency escape			
CXP 0473Q	Manually operated flat roof window base for access or escape with double -glazed insulating glass unit featuring laminated inner pane for safety. Compatible with polycarbonate dome top covers only.	£812	£861	£991
Accessories				
ZCE 0015	Extension kerb 150mm.	£194	£196	£217
ZZZ 210	Frame fixing kit for roof material.	£45	£45	£50

- ▶ All roof windows have a delivery time of 2 days.
- Delivery time is in working days from receipt of orders placed before 4pm (UK) and 11.30am (NI).

### Build your rooflights just the way you want them with VARIO by VELUX

Custom-made designs that bring endless daylight and welcome nature indoors.

You can bring your daylight dreams to life with a huge variety of shapes, colours and features to create the ultimate blend of natural light for your home.

Roof pitch



Suitable for roof pitches between 0° and 15°.



### Why VELUX Modular Skylights?

VELUX Modular Skylights are specially designed to bring more natural light into modern, flat roof homes and extensions.

Modularity allows you to design with daylight over larger roof expanses, with an end result that blends more with the surroundings.

Roof pitch

0°-15°

Suitable for roof pitches between 0° and 15°.

## between 0° and 15°.

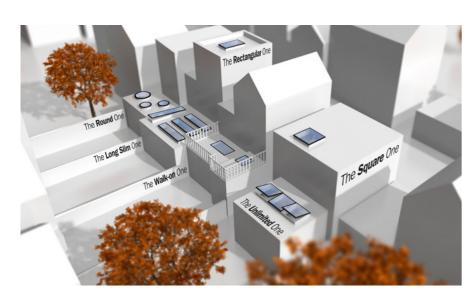
# **VARIO** Bespoke Rooflights

### Explore endless possibilities and combinations

### Design your own rooflights

We want to make your life easy when it comes to designing with daylight. Visit our website and try our Build Your Own configurator. Create your own flat roof iconic designs suitable for roof pitches between  $0^{\circ}$  and  $15^{\circ}$ .

- Design a bespoke rooflight that fits your project with sizes going up to 4m² of clear internal glass measurement.
- $\bullet\,$  See a live 3D illustration of the rooflight you are configuring.
- Get real time prices on our bespoke rooflight range.





Create your own iconic daylight designs **vario.velux.com/buildyourown** 

### Contact us:

Email: vario@velux.co.uk Phone: 01592 778 246

# **VELUX Modular Skylights**

### Open up larger roof expanses

### Unique design

VELUX Modular Skylights offer a slim profile design, which is great for modern homes that need to make the most of the daylight. Electrics and motors within vented modules are concealed, creating a simple and refined look, inside and out.

### Light up the rooms in your home

The kitchen is the heart of the home, and the range of activities we enjoy there means that the lighting must meet everyone's needs, whilst also keeping the room looking good, morning, noon and night.

With VELUX Modular Skylights, the light enters directly from above, right into the centre of your room. This is a much stronger source of illumination than limited light coming from your vertical windows.



Prices from £1,455 ex VAT.

For more details, call 01592 778 941 or contact vmsdomestic@ velux.co.uk

For further inspiration visit **velux.co.uk/vmsdomestic** 



# Blinds and shutters for any room

Whether you want to soften incoming daylight or block it out completely, our extensive range of blinds and shutters offers the ideal solution to suit your space. Available in a wide variety of styles and colours, you'll be able to find the perfect VELUX blind or shutter for your home.



### White-line blackout blinds

Our full range of manual blackout blinds are now available with white side channels, blending in seamlessly with our white painted and white polyurethane roof windows.

Find out more on  $p55 \rightarrow$ 



### VELUX solar powered soft shutters

The new VELUX soft shutter delivers effective heat protection, keeping your home cool on sunny days and the lightweight fabric provides blackout for a better night's sleep.

Find out more on  $p63 \rightarrow$ 

How to select your blinds

# 1 Select type

Choose an interior and/or exterior VELUX blind or shutter that meets your requirements in terms of heat protection, blackout, light adjustment or insect protection.

2 Select colour and design

Our blinds are available in an extensive range of exciting colours and designs.

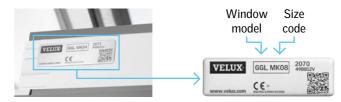
3 Select operation method

Choose between manual or automatic operation. Always consider electrically-operated products for out-of-reach areas.

4 Select the right size

Check the data plate which displays the type and size of your roof window – you must match the blinds you order to this information. See the chart below for more details.

VELUX roof window data plates



### 5 Installed in minutes

VELUX interior blinds are easily installed with our unique Pick&Click!™ system. Follow the instructions, and your blinds will be fitted in minutes.

Pick&Click!®

New VELUX roof windows are fitted with pre-installed brackets to ease installation and to ensure a perfect fit every time.







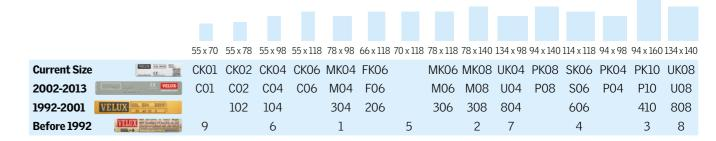


All VELUX internal blinds are power operated or cordless operated and fulfil the safety in use requirements in EN 13120:2009+A1:2014 and EN 60335-2-97:2006+EN 60335-2-97:2006/A12:2015.

### Sizing chart

### It's simple to make sure you order the right size of blind:

- Check your roof window's data plate, then use the SIZE CODE to find its measurements on the chart below.
- Now you can check the price of your chosen blind on the following pages.
- Make sure you use the SIZE CODE on your roof window's data plate when ordering your blind at veluxblindsdirect.co.uk







# **Blackout blinds**

Duo blackout blinds



The VELUX duo blind is a blackout blind and a pleated blind in one. It offers the best of both worlds: blackout at any time and softly diffused natural light all day.

- Fabric offers complete blackout.
- · Stepless positioning.
- Flat and pleated cloth.
- Available in 24 colours (see opposite page).
- Softly diffuses incoming daylight.
- OEKO-TEX® certified no harmful substances.





Replacement blackout blinds



Suitable for VELUX roof windows manufactured before 2014, the VELUX replacement blind is the perfect, low-cost solution to change your old or tired VELUX blinds. The best choice if you want a simple blackout blind that comes with a 2-year guarantee for peace of mind.

- Essential blackout effect.
- Stepless positioning.
- · Available in 4 colours.
- Only suitable for VELUX roof windows manufactured before 2014.



### Blackout blinds



The VELUX blackout blind offers almost complete blackout for darkness anytime. Ideal for bedrooms to ensure a good night's sleep.

- Fabric offers complete blackout.
- Stepless positioning.
- · Available in 24 colours.
- OEKO-TEX® certified.
- Also available in electric and solar powered options.

Price Group 1



Price Group 2





### White line blackout blinds

Manual blackout blinds now available with white side channels. Simply add WL to the end of your DKL product code when ordering.

55



55 x 70 55 x 78 55 x 98 55 x 118 78 x 98 66 x 118 70 x 118 78 x 118 78 x 140 134 x 98 94 x 140 114 x 118 94 x 98 94 x 160 134 x 140

### Blackout blinds Blacco refer to page 52 for your product code

Blackout b	linds.	Please re	fer to p	age 53 i	for you	r produ	ct code											
Manual	DIZI	Price Group 1	£60	£62	£66	£70	£72	£74	£74	£76	£82	£100	£90	£96	£78	£96	£110	
Manual	DKL	Price Group 2	£70	£72	£76	£80	£82	£84	£84	£86	£92	£110	£100	£106	£88	£106	£120	ı
Electric	DML	Price Group 1	£129	£131	£135	£139	£141	£143	£143	£145	£151	£169	£159	£165	£147	£165	£179	L
Electric	DIVIL	Price Group 2	£139	£141	£145	£149	£151	£153	£153	£155	£161	£179	£169	£175	£157	£175	£189	VIT O
Solar	DSL	Price Group 1	£136	£138	£142	£146	£148	£150	£150	£152	£158	£176	£166	£172	£154	£172	£186	>
Suar	DSL	Price Group 2	£146	£148	£152	£156	£158	£160	£160	£162	£168	£186	£176	£182	£164	£182	£196	7
Duo	DFD	Price Group 1	£82	£84	£88	£92	£94	£96	£96	£98	£104	£122	£112	£118	£100	£118	£132	
blackout	DFD	Price Group 2	£92	£94	£98	£102	£104	£106	£106	£108	£114	£132	£122	£128	£110	£128	£142	
Repl. blind	DBL	All colours	-	£42	£46	-	£50	£52	-	£54	£58	£70	£64	£68	-	-	£78	

- Electrically powered products combined with a manual VELUX roof window require a control unit KUX 110. Refer to page 65 for details.
- All blinds and shutters have a delivery time of up to 7 days.
- Delivery time is in working days from receipt of orders placed before 4pm (UK) and 11.30am (NI).







Disney & VELUX Goodnight Collection

### **VELUX Dream Collection**













Children's collection

Disney & VELUX Goodnight Collection

The Disney & VELUX Goodnight Collection is our latest range of blackout blinds designed for kids. Inspired by their favourite characters from Frozen, Cars and Winnie the Pooh – night time has never been so much fun.

Our themed blinds will spark their imagination while they play during the day and, because the fabric offers total blackout, they'll enjoy restful sleep too.

- 99.9% blackout fabric the best on the market!
- Installs in minutes with the unique VELUX Pick&Click!™ system.
- OEKO-TEX® certified no harmful substances.
- Slimline design integrates perfectly with VELUX roof windows.

SIZE CODE to













55x70 55x78 55x98 55x118 78x98 66x118 70x118 78x140 134x98 94x140 114x118 94x98 94x160 134x140

Blackout	blinds	<ul> <li>Please refer to</li> </ul>	page 53 f	or your pr	oduct cod	e.												
Manual	DKL	Disney & Goodnight Collection	£82	£84	£88	£92	£94	£96	-	£98	£104	£122	£112	£118	£100	£118	£132	
iviaiiuai	DKL	VELUX Dream Collection	£82	£84	£88	£92	£94	£96	-	£98	£104	£122	£112	£118	£100	£118	£132	ı

- All blinds and shutters have a delivery time of up to 7 days.
- Delivery time is in working days from receipt of orders placed before 4pm (UK) and 11.30am (NI).



All VELUX internal blinds are power operated or cordless operated and fulfil the safety in use requirements in EN 13120:2009+A1:2014 and EN 60335-2-97:2006+EN 60335-2-97:2006/A12:2015.

Please note: as with all fabrics, the precise colours may vary from the printed samples. Designs shown for illustration purposes only. The blind may differ due to the fact that each design is scaled to match the specific window size.











© Disney. © Disney/Pixar.

Frozen Anna & Elsa

© Disney. Based on the "Winnie the Pooh" works by A. A. Milne and E. H. Shepard.

Find the collection at veluxblindsdirect.co.uk



# Blackout energy blinds

### Blackout energy blind

- Fabric offers complete blackout.
- Stepless positioning.
- · Double pleated cloth.
- Available in 12 colours.
- Installs in minutes with our unique Pick&Click!™ system.
- Free positioning in the roof window frame.
- Protects against cold from the outside.
- No visible cords.

### Light dimming energy blind

- Light dimming.
- Protects against cold from the outside.
- Privacy and diffusion of incoming daylight.
- Available in both electric and solar powered versions.
- Operated by pre-paired wall switch for simple control.
- Installs in minutes with our unique Pick&Click!™ system.
- · Double pleated cloth.
- Available in 12 colours.
- Also operates from the top down.





Blackout	energy	<b>/ blinds.</b> Pl	ease refer	to page 5	3 for you	ır product	code.										
Manual	FHC	Price Group 1	£76	£80	£86	£90	£94	£96	£96	£100	£108	£130	£118	£126	£102	£124	£144
IVIAIIUAI	гпс	Price Group 2	£86	£90	£96	£100	£104	£106	£106	£110	£118	£140	£128	£136	£112	£134	£154
Light dim	ming e	nergy blir	n <b>ds.</b> Plea	se refer to	page 53	for your p	oroduct co	ode.									
		Price	C1/1E	C140	C155	C1E0	C162	C145	C145	C140	C177	0.00	C107	CIOE	C171	C102	C212

Electric	FMC	Price Group 1	£145	£149	£155	£159	£163	£165	£165	£169	£177	£199	£187	£195	£171	£193	£213
Electric		Price Group 2	£155	£159	£165	£169	£173	£175	£175	£179	£187	£209	£197	£205	£181	£203	£223
Solar FS0	FCC	Price Group 1	£152	£156	£162	£166	£170	£172	£172	£176	£184	£206	£194	£202	£178	£200	£220
Solar	FSC	Price Group 2	£162	£166	£172	£176	£180	£182	£182	£186	£194	£216	£204	£212	£188	£210	£230


- All blinds and shutters have a delivery time of up to 7 days.
- Delivery time is in working days from receipt of orders placed before 4pm (UK) and 11.30am (NI).

# Pleated blinds

### Flying pleated blinds

- Ideal for installing in living rooms or dining areas.
- · Softens incoming light.
- Beautiful decoration for living rooms.
- Dual control bars allow you to adjust the blind from both the top and the bottom of the roof window, letting in exactly the right amount of light.
- · Available in electric and solar powered options.





Pleated b	linds. P	lease refer t	o page 53	foryour	oroduct c	ode.											
Manual	FHL	Price Group 1	£60	£62	£66	£70	£72	£74	£74	£76	£82	£100	£90	£96	£78	£96	£110
vianuai		Price Group 2	£70	£72	£76	£80	£82	£84	£84	£86	£92	£110	£100	£106	£88	£106	£120
Electric FM	ENAL	Price Group 1	£129	£131	£135	£139	£141	£143	£143	£145	£151	£169	£159	£165	£147	£165	£179
	FIVIL	Price Group 2	£139	£141	£145	£149	£151	£153	£153	£155	£161	£179	£169	£175	£157	£175	£189
Solar	F	Price Group 1	£136	£138	£142	£146	£148	£150	£150	£152	£158	£176	£166	£172	£154	£172	£186
Julaí	FSL	Price Group 2	£146	£148	£152	£156	£158	£160	£160	£162	£168	£186	£176	£182	£164	£182	£196

- All blinds and shutters have a delivery time of up to 2-7 days.
- Delivery time is in working days from receipt of orders placed before 4pm (UK) and 11.30am (NI).

**BLINDS AND ACCESSORIES** 



# Roller blinds

The VELUX roller blind provides basic privacy whilst still allowing natural light in.

That's why roller blinds are well suited for living rooms, home offices, playrooms, or anywhere you want basic privacy and the ability to diffuse light.

- Softens the incoming light.
- Available in electric and solar powered operation.

# Price Group 1 1028 4000 9050 1086 Price Group 2 4060 4073 4157 4079 1952 4155

Use the SIZE CODE to order – check the sizing chart on p53.

5x70 55x78 55x98 55x118 78x98 66x118 70x118 78x118 78x140 134x98 94x140 114x118 94x98 94x160 134x14

### **Roller blinds.** Please refer to page 53 for your product code.

Manual	RFL	Price Group 1	£60	£62	£66	£70	£72	£74	£74	£76	£82	£100	£90	£96	£78	£96	£110	
IVIdIIUdi	KFL	Price Group 2	£70	£72	£76	£80	£82	£84	£84	£86	£92	£110	£100	£106	£88	£106	£120	
Electric	Electric RML	Price Group 1	£129	£131	£135	£139	£141	£143	£143	£145	£151	£169	£159	£165	£147	£165	£179	Ш
Electric		Price Group 2	£139	£141	£145	£149	£151	£153	£153	£155	£161	£179	£169	£175	£157	£175	£189	ACTIV atible
Solar RSL	Price Group 1	£136	£138	£142	£146	£148	£150	£150	£152	£158	£176	£166	£172	£154	£172	£186	ELUX ,	
Suiar	KSL	Price Group 2	£146	£148	£152	£156	£158	£160	£160	£162	£168	£186	£176	£182	£164	£182	£196	>

■ Electrically powered products combined with a manual VELUX roof window require a control unit KUX 110. Refer to page 65 for details.

- All blinds and shutters have a delivery time of up to 2-7 days.
- Delivery time is in working days from receipt of orders placed before 4pm (UK) and 11.30am (NI).

# Venetian blinds



The VELUX Venetian blinds are easy to wipe clean and are an ideal solution for rooms with high levels of humidity.

- Control the amount and direction of incoming light and shadows.
- Praised for the unique tilt mechanism and cordless operation.
- Choose from 9 colour choices.

Use the
SIZE CODE
to order – check
the sizing chart
on p53.

7001 Price Group 2

Price Group 1

7055 7056 7057 7012 7058 7059 7060 7061

5x70 55x78 55x98 55x118 78x98 66x118 70x118 78x118 78x140 134x98 94x140 114x118 94x98 94x160 134x14

### **Venetian blinds.** Please refer to page 53 for your product code.

Manual	PAL	Price Group 1	£76	£80	£86	£90	£94	£96	£96	£100	£108	£130	£118	£126	£102	£124	£144
IVIdIIUdi	PAL	Price Group 2	£86	£90	£96	£100	£104	£106	£106	£110	£118	£140	£128	£136	£112	£134	£154

- All blinds and shutters have a delivery time of up to 2-7 days.
- Delivery time is in working days from receipt of orders placed before 4pm (UK) and 11.30am (NI).

# Roman blinds





New styling in no time, the Roman blind fabrics can be removed for easy cleaning. All Roman blind fabrics can be bought separately for flexibility in style. Just choose the right one for you.

6511

Price Group 2

6501 6502 6504 6505 6506 6507 6508 6509

6512 6514 6515 6516 6517 6518 6519

Create a soft and warm atmosphere with the decorative VELUX Roman blinds. Explore the potential of beautiful fabrics and be inspired.

- Choose from 20 elegant and decorative colours.
- Interchangeable fabrics.
- · Fabric can be removed for easy cleaning.

### Roman blinds. Please refer to page 53 for your product code.

			_	, ,													
Manual	FHB	Price Group 1	£76	£80	£86	£90	£94	£96	£96	£100	£108	£130	£118	£126	£102	£124	£144
IVIAIIUAI	ГПБ	Price Group 2	£86	£90	£96	£100	£104	£106	£106	£110	£118	£140	£128	£136	£112	£134	£154
Repl. cloth for	ZHB	Price Group 1	£38	£40	£42	£44	£46	£48	£48	£50	£54	£64	£58	£62	£52	£62	£72
Roman blind	2ПВ	Price Group 2	£48	£50	£52	£54	£56	£58	£58	£60	£64	£74	£68	£72	£62	£72	£82

- All blinds and shutters have a delivery time of up to 2-7 days except the Roman blind (FHB) which is 13 days.
- Delivery time is in working days from receipt of orders placed before 4pm (UK) and 11.30am (NI).





The VELUX awning blind is an external blind perfectly suited to stop strong sunlight and heat before it reaches the pane on your roof window. These unique blinds are ideal for keeping rooms cool and reducing the heat of the sun on hot days.

• Reduce heat by up to 76%.

62

- Weather resistant fabric for longer lasting performance.
- Install from the inside in minutes.
- · Available in electric and solar powered operation.



£35

Awning blinds for flat roof vindows available on p64.



55 x 70 55 x 78	55 x 98 55 x 118	78 x 98 66 x 118 70 x 118	78 x 118 78 x 140 134 x 98 94 x 140 114 x 118 94 x 98 94 x 160 134 x 140

Awning blinds.																
Manual	MHL	£44	£44	£44	£44	£54	£54	£56	£54	£54	£74	£60	£70	£60	£60	£74
Electric	MML	£192	£192	£206	£212	£220	£222	£222	£230	£244	£264	£262	£268	£236	£276	£30
Solar	MSL	£260	£260	£278	£286	£296	£298	£298	£310	£328	£358	£354	£360	£320	£372	£41

or roof windows manufactured before April 2001 you must also order ZOZ 228 to fit awning blinds MML and MSL.	1

ZOZ 213K	Adaptor plate allows operation of solar powered roof windows with MSL.	£56
Z0Z 229	Installation kit which allows installation of solar and electric awning blinds with GPU VELUX INTEGRA® roof windows.	£40

Electrically powered products combined with a manual VELUX roof window require a control unit KUX 110. Refer to page 65 for details.

- All awning blinds and accessories have a delivery time of up to 2-7 days.
- Delivery time is in working days from receipt of orders placed before 4pm (UK) and 11.30am (NI).



# Soft shutters

- Integrates perfectly into the roof and comes complete with a pre-paired wall switch for easy operation and a fast, hassle-free installation.
- Provides additional sound insulation against rainfall and hail.



Coming Summer 2020

**BLINDS AND ACCESSORIES** 



Roller shu	Roller shutters																
Electric	SML		£321	£321	£343	£354	£365	£369	£369	£383	£405	£442	£438	£445	£394	£460	£515
Solar	SSL		£402	£402	£429	£443	£456	£461	£461	£479	£506	£552	£548	£557	£493	£575	£643
Soft shut	Soft shutter																
Solar	SSS		£305	£305	£326	£336	£347	£350	-	£364	£385	£420	£416	£423	£374	£437	£489
Roller Shutter for GPU VELUX INTEGRA® electric top hung roof window																	
Solar	SMH		-	-	-	-	-	£516	-	£537	£567	-	£613	£623	-	-	-

- All shutters have a delivery time of up to 5-7 days.

**Shutters** 

Roller shutters

• Keeps out the light and prevents overheating.

· Provides additional security and protection from

· Provides insulation in cold weather.

Delivery time is in working days from receipt of orders placed before 4pm (UK) and 11.30am (NI).

■ Electrically powered products combined with a manual VELUX roof window require a control unit KUX 110. Refer to page 65 for details.




# Flat roof blinds

Blinds for flat roof windows.									
Window size	060060	060090	080080	090090	100100	090120	120120	100150	150150
FMG Electric pleated blinds	£223	£226	£230	£235	£240	£245	£250	£254	-
FMK Electric light dimming energy blinds	£243	£246	£250	£255	£260	£265	£270	£274	£320
FSK Solar light dimming energy blind	£248	£251	£255	£260	£265	£270	£275	£279	£325
KUX 110 – Additional control system to allow FMG and FMK blind to be fitted to CFP fixed version.									



FMG - Electric pleated



- Electrically powered products combined with a manual VELUX roof window require a control unit KUX 110. Refer to page 65 for details.
- All blinds and shutters have a delivery time of up to 7 days.
- Delivery time is in working days from receipt of orders placed before 4pm (UK) and 11.30am (NI).

### Awning blinds for flat roof windows

MSG solar powered heat-reduction awning blind. Available in white (6090). Not come	

Window size	060060	060090	080080	090090	100100	090120	120120	100150	150150
MSG solar heat reduction awning blinds	£248	£251	£255	£260	£265	£270	£275	£279	-

■ Electrically powered products combined with a manual VELUX roof window require a control unit KUX 110. Refer to page 65 for details.

- All blinds and shutters have a delivery time of up to 2-7 days.
- Delivery time is in working days from receipt of orders placed before 4pm (UK) and 11.30am (NI).

# Accessories

### Rod controls

ZCT 100









Maintenance kits

ZZZ 129KC



ZZZ 130KC





Electric accessories

ZZZ 131KC

Code	Description	Price
Rod controls		
ZCT 200K	Telescopic pole 100-180cm for operation of centre-pivot roof windows.	£27
ZCT 100	100cm extension for ZCT 200K.	£16
Z0Z 085	$Pole\ adaptor\ for\ VELUX\ manual\ blinds\ that\ are\ out\ of\ reach\ to\ allow\ operation\ with\ rod\ control\ (ZCT\ 200K).\ One\ per\ blind.$	£6
Locks and restrictors		
Z0Z 012K1	Security lock for centre-pivot roof windows.	£45
ZOZ 010KC S011	$Opening\ restrictor\ with\ key\ for\ centre-pivot\ roof\ windows.\ Suitable\ for\ roof\ windows\ of\ frame\ height\ 98cm\ and\ above.$	£45
Maintenance kits		
ZZZ 129KC	Polyurethane paint for repair to white polyurethane roof windows.	£12
ZZZ 130KC	White paint for repair to white paint roof windows.	£12
ZZZ 131KC	Care kit for white painted roof windows. Includes cleaning solution, maintenance protector and cloth.	£28
Electric accessories		
KUX 110	Control system for operation of single electrical accessory on a manual roof window or fixed flat roof window.	£101

- All rod controls have a delivery time of 2 days.
  All locks and restrictors have a delivery time of 5 days.
  All maintenance kits have a lead time of 2-5 working days.
  All electric accessories have a delivery time of 7 days.
  Delivery time is in working days from receipt of orders placed before 4pm (UK) and 11.30am (NI).

VELUX accessories

\* All VELUX internal blinds are power operated or cordless operated and fulfil the safety in use requirements in EN 13120:2009+A1:2014 and EN 60335-2-97:2006+EN 60335-2-97:2006/A12:2015.

### **VELUX CABRIO®** Roof windows balcony GGL 425 P25 **PK25** 62 624 9, 101 CO1 CKO1 [Glass S041 102 CK02 CK02 PK19 SK19 mm ← 942 → ← 1140 → 6,104 204 1,304 31,404 CK04 FK04 MK04 PK04 7, 804 U04 **UK04** Sun tunnels CKO6 FKO6 MKO6 140 1398 mm **←**600→ cm <del>◄</del>—60— F08 M08 FKO8 MKO8 0K10 0K14 Rooflights for 13 310 M10 **MK10** 410 P10 **PK10** 810 U10 **UK10** uninhabited spaces 61-510 30 cm <del><----</del>54 → n <472> <550> < 660 > < 780 -> < 942 -> < 1140 -> < 1340 -> cm < 47 - 55 - 66 - 78 - 94 - 114 - 134 - 134 ▲ Note: GGL5 700mm wide.

Roof terrace

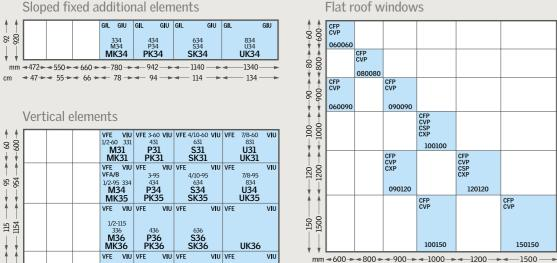
308 **M08** 

335 M35

Flat roof

sun tunnel

0K14



<del><-60-></del> <del><-80-></del> <del><-90-></del> <del><-100-></del> <del><-120-></del> <del><-150-></del>

Note: All sizes for flat roof windows refer to

structural opening sizes.

FSC® certification supports good forest management where the health and safety of forest workers is secured and forest wildlife is well looked after.



### Please note all sizes refer to the external frame size of the roof guide window and not the glazed area. Please refer to installation instructions for trimmed opening sizes. For product sizes and specifications not listed in this brochure, Size please visit velux.co.uk or contact us on 01592 778 225.

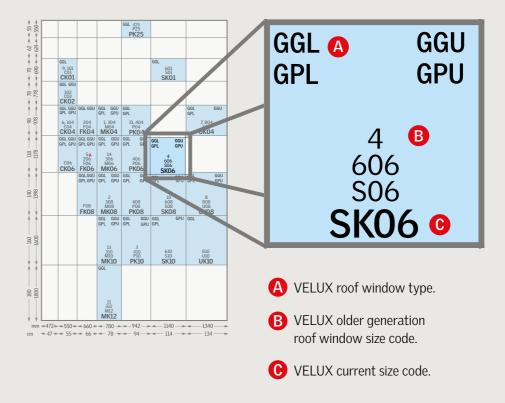
Looking to replace your existing VELUX roof window? Use these handy size charts to locate your current window code and the replacement code.

For example, if your current window code is GGL4, the replacement size code for this is SK06.

All measurements are in mm and cm as indicated.

our

Sing







137

M38 P38 MK38 PK38

 $mm \blacktriangleleft 472 \blacktriangleleft 550 \blacktriangleleft 660 \blacktriangleleft -780 \blacktriangleleft -942 - \blacktriangleleft -1140 - \blacktriangleleft -1340 - \blacktriangleleft$ 

cm < 47 > < 55 > < 66 > < 78 > < 94 > < 114 > < 134 > <

VELUX Company Ltd Woodside Way Glenrothes Fife Scotland KY7 4ND Tel: 01592 778 225 Fax: 01592 776 980 Email: sales@velux.cc

- facebook.com/VELUXGB
- witter.com/VELUXGBI
- pinterest.com/VELUXGBI
- (o) instagram.com/VELUX

Bringing light to life.

