

# **GREEN ROOF SYSTEMS**

# 2019

Green roofs are used to provide visual aesthetics to the construction project, to introduce nature back into cities and to mitigate the impact of densely populated urban areas.

They are a useful and increasingly cost effective way to provide attractive, useful, environmentally friendly open spaces on otherwise 'lost' flat roofs and podium decks.



Green roofs are very adaptable and can be designed for large or small areas on most structural decks. However, truly understanding the horticultural requirements of introducing vegetation onto artificial surfaces is a discipline which requires specialist skills and knowledge. All green roofs need light, water, drainage, and correctly engineered soils. Without ALL of these elements the green roof vegetation will not thrive. Wallbarn green roof systems are constructed in order to provide sustainable long-term vegetation and to minimise maintenance.



Wallbarn has many years of experience in landscaping and green roofing technologies. We are constantly innovating and developing new products and techniques to improve and enhance rooftop living.



Wallbarn is a member of the Green Roof Organisation (GRO) and supports the updated GRO Code for green roofing.

CONTENTS GREEN ROOF SYSTEMS	PAGE
M-TRAY® MODULAR GREEN ROOF SYSTEM	
ROLL-OUT EXTENSIVE GREEN ROOFS	
BIODIVERSE ROOF SYSTEMS	10
INTENSIVE GREEN ROOFS	
ACCESSORIES FOR GREEN ROOFS	

# WALLBARN GREEN ROOF SYSTEMS GIVE THE FOLLOWING BENEFITS

# IMPROVING THE ENVIRONMENT

Provides valuable habitat Attracts insects, invertebrates and birdlife Absorbs CO<sup>2</sup>, pollution and dust particles Combats the Urban Heat Island Effect

# INSULATION

Reduces transmission of noise and vibration Thermal insulation – absorbs solar heat, provides valuable cooling

# RAINWATER ATTENUATION

Absorbs rainwater in the substrate and from vegetation uptake Reduces the amount and speed of rainwater run-off Delays run-off before rainwater starts to escape from the roof Puts less pressure on drainage systems as a whole Enhances water harvesting systems

# BALLASTING INVERTED WATERPROOFING SYSTEMS

A valuable and attractive alternative to pebbles or concrete slabs on rooftops to hold down insulation boards or loose laid waterproof systems

# PROTECTING THE STRUCTURE AND WATERPROOFING LAYER

By covering the waterproofing membrane damage caused by UV, impact and abrasion, plant and bird infestation is prevented Reduces and regulates the temperature of waterproofing, reducing surface thermal movement

# OPTIMISING THE DEVELOPMENT FOOTPRINT

Provides additional green space and helps BREEAM ratings Provides an attractive feature for occupiers to utilise Brings a feeling of open space to high density environments Helps with the planning permission process Can increase the value of the development

# EASY TO INSTALL

All Wallbarn systems have been developed to accommodate straightforward, non-complex installation and build-up – improves speed and reduces costs




# M-TRAY<sup>®</sup> MODULAR GREEN ROOF SYSTEM

Wallbarn has developed a modular **M-Tray®** system which makes installing sedum and wildflower green roofs incredibly easy, with far less disruption to both plants and structure than other methods. The modules are self-contained - the sedum within also being well-established - and simply click together to create a seamless, instant green roof.

We continue to develop our **M-Trays**<sup>®</sup> including improving the make-up and quality of the substrate used, which in turn produces stronger, healthier, lusher-looking plants all year round.



Wallbarn is at the forefront of developments in the green roofing sector and has always provided products that combine top quality ingredients with user friendly, hassle-free maintenance. The purpose of **M-Tray**<sup>®</sup> is to enhance rooftop living.



Our unique, modular design allows us to supply the best quality vegetation to site. The fully established, mature sedum or wildflower plants are contained within easy-to-carry trays which click together to form an almost invisible joint. **M-Tray**<sup>®</sup> has been specifically designed and patented\* with the installer in mind. This is not an adapted tray, it is designed specifically for purpose. Exactly 4 units per m2 make estimating and installation much easier.



WALLBARN IS A MEMBER OF THE GREEN ROOF ORGANISATION (GRO) SUPPORTS THE UPDATED GRO CODE FOR GREEN ROOFING.

\*M-Tray® has been designed and developed by Wallbarn in UK and is the subject of Community Registered Design (No. 002953943-0001) and US Registered Design (No. USD787,186S)

### WHY MODULAR?

The main advantages of modular over roll-out green roof systems surround convenience, speed, future-proofing and instant results. All the elements required for a successful green roof have been measured and installed into the **M-Tray**<sup>®</sup> modules at the nursery, so users can feel confident that the plants, growing medium and filtration components are suitable and compatible, and at the correct level to give strong, healthy growth over the long term.

The trays are grown for a period of at least 6 months and all will have been through at least one spring growing season; so the plants are well established, healthy and strong, and fully integrated into the substrate (unlike sedum blankets, which are not).

#### Convenience

Mess and disruption can be a problem with roll-out systems. Bags of aggregate-based substrate can spill easily and, being so granular, can damage waterproofing membranes. Sedum blankets are also supplied rolled up, so the plants get damaged during the transport and installation process. Our **M-Tray**<sup>®</sup> modules overcome all of these issues.

#### Accessibility

As each module is 500 x 500mm, one **M-Tray®** can be carried by one operative. For areas which are very difficult to access, such as single storey extensions, domestic projects and other completed structures, roll-out is simply not possible. **M-Tray®** can be hand-balled into even the most awkward areas, even carried through a window (pictured) if necessary. They are the perfect retro-fit product.







#### Speed

It is estimated that our **M-Tray®** can be installed at least twice as quickly as roll-out systems. A team of contractors can easily install approx. 400 square metres in a day.

It is also an instant green roof. Since the plants are less shocked by the installation process, as soon as the trays are connected together the whole area is filled with well established plants. They will continue to mature straight away, forming a seamless layer of vegetation much faster.


Access to the roof is future-proofed. If there are problems with the deck beneath or inspection is required, one **M-Tray®** or section can easily be lifted out without disruption to the whole roof.


### THE DESIGN

### Shape

M-Tray® has been especially designed for the extensive green roof market.







The module measures  $500 \times 500 \times 100$  mm. As four units make up exactly one square metre estimating is a far easier process.

There are less drainage holes than in previous versions to keep water within the green roof system for longer. This allows the plants to absorb more rainfall, increasing attenuation and delaying discharge into outlets.

Our unique blend of substrate helps reduce rainfall run-off as well as providing greater and prolonged hydration during dry periods. The edges of the module do not have drainage holes in order to prevent the sedum dying back at the edges.

Stronger plant growth at the edges creates a more seamless layer of vegetation when the modules are connected. Four gently ridged hand grips are positioned to enable installers to carry each module easier.



#### Smooth edges & connecting bracket

The connecting brackets are designed to give a tight connection, with the minimum of gap between each module. The joint is only 4mm so the plants will grow over it quickly, making it disappear in ultra-quick time (white units for illustrative purposes only - all **M-Tray**<sup>®</sup> units are supplied in black).

The corners of the modules are rounded and smooth, so no sharp edges (which might puncture the membrane beneath) are present. It also makes handling the trays easier and the edges can be mounted onto Wallbarn pedestals if additional height is required.

#### **Trims & edging**

100mm aluminium edge trims and connectors fit neatly onto the sides of the modules. Fixings are not always necessary and they are designed to slot together neatly.



# STEP BY STEP INSTALLATION

Wallbarn **M-Trays®** have all the necessary elements contained within them.

So no bulk bags filled with sharp aggregate or sheet membranes blowing away in the wind.

**M-Tray®** modules are transported to site on strapped pallets for easy, clean delivery. They can then be craned safely onto the roof if necessary.

Unpacking the pallets is a simple process. None of the contents will spill out and each module can be carried by one person.







1. A separation and filtration geotexile layer should be firstly installed onto the deck. This protects the waterproofing and prevents abrasive damage. Wallbarn usually supplies a 300gsm recycled fleece for this purpose.

2. Start from the middle of the green roof and work outwards towards the edges. Place a module down and then click the next into place. There are two connection points on two sides of each module. Once connected up on all four sides, the module will be secured on all four sides.



3. The edges should be filled with a border of washed riverstones, in accordance with the GRO code of practice. Objects such as roof lights and cables should be surrounded with riverstones to prevent root invasion and act as a fire break.

An aluminium edge trim can be added to any exposed edges or where the stones need to held away from objects such as drainage outlets.




The modular sections mean detailing around objects is a simple process and clean lines are created. Hard landscaping sections such as paving and decking, mounted onto Wallbarn pedestals, can be added to the area to allow for regular access. As everything is suspended on top of the deck, drainage is uninterrupted.



Pop-up sprinklers or other features can be installed in conjunction with **M-Tray®** to further improve the landscaping. **M-Tray®** provides real landscape solutions and enhances rooftop living!





As well as the sedum trays, Wallbarn plants up a wildflower mix into the **M-Tray®**. A varied mix of at least thirteen different sedum species has been selected. All these flowers and herbs are low growing, hardy species, chosen to be pollinators for butterflies and bees.

Semi-mature plug plants can also be grown into the **M-Tray®** modules.



Our **M-Tray®** modular system has to be one of the fastest, most trouble-free ways of constructing a roof garden, and bringing nature to the urban environment








### KEY ADVANTAGES

The advances made in the design of the M-Tray® model include:

- deeper cavities for extra root growth
- optimum drainage leading to stronger plant growth
- more established vegetation at point of installation
- more efficient transport and packaging
  exactly 4 units per m<sup>2</sup>
- easier to carry trays with smooth handles
- closer connection between trays for more seamless plant growth

- no sharp edges, less risk to the membrane
- nothing spills out, less mess
- made from recycled plastic with recycled substrate
- less packaging, less waste
- designed and manufactured in UK
- designed for the job





#### EXPORT & LICENSING OPPORTUNITIES

As well as supplying live products for installation on UK green roofs and landscaping spaces, Wallbarn is committed to **M-Tray®** as an export product.

We can supply the modules as empty trays for local landscapes worldwide to plant up and propagate according to the local climactic conditions and their own markets.

M-Tray<sup>®</sup> has been designed and developed by Wallbarn in UK and is the subject of Community Registered Design (No. 002953943-0001) and US Design (No. USD787,186S). Further worldwide design registrations are currently being carried out.

Licensing opportunities are available for both the **M-Tray**<sup>®</sup> brand and the mould, which can be granted to specific partner companies across the globe.

An **M-Tray**<sup>®</sup> "Bible" is available to guide partners in the growing and installation process and we can draw on many years of experience.

#### TECHNICAL DATA

PRODUCT	M-TRAY <sup>®</sup> MODULAR GREEN ROOF CONTAINER	
SUITABLE FOR	EXTENSIVE GREEN ROOF PLANTS WITH LIGHTWEIGHT, FREE-DRAINING SUBSTRATE	
TYPE OF CONSTRUCTION	PERMANENT	
WIDTH / BREADTH	500MM X 500MM	
неіднт	100ММ	
SHAPE OF WALLS / SIDES	TAPERED / ANGLED	
UNITS PER M2	4	
MATERIAL	RECYCLED POLYPROPYLENE	
THICKNESS OF MATERIAL	змм	
INTERNAL RIDGE HEIGHT / RESERVOIR HEIGHT	20MM	
NUMBER OF INTERNAL DRAINAGE RESERVOIRS	25	
DRAINAGE HOLES PER UNIT	8	
DISTANCE BETWEEN TRAYS AT BASE	20MM	
DISTANCE BETWEEN TRAYS AT 50MM FROM BASE	1 ОММ	
DRY WEIGHT (EMPTY)	1.1KG	
WEIGHT FIELD CAPACITY	32KG	
CONNECTORS PER UNIT	4	
NUMBER OF HANDLES ON UNDERSIDE	4	
DETAIL OF CORNERS / EDGES	SMOOTH / REINFORCED	
EU DESIGN TRADEMARK	ND 002953943-0001	
US DESIGN TRADEMARK	ND 29/553,129	
FILLED & FULLY PLANTED FIELD CAPACITY OF WALLBARN SUBSTRATE & MATURE SEDUM PLANTS DURING / AFTER ABNORMAL RAINFALL CONDITIONS.		

# ROLL-OUT EXTENSIVE GREEN ROOFS

The roll-out green roof is a simple, low maintenance sedum green roof system where each element is supplied separately and installed layer by layer. It is an effective way of greening a roof deck and bringing a sense of nature to built-up areas.



The main features of extensive green roofs are:

- lightweight systems can be as light as 50kg per m<sup>2</sup>
- total build-up depth 100-150mm thick
- simple vegetation mainly sedum
- · drought tolerant
- saline tolerant
- low maintenance requirement
- irrigation systems optional

Extensive green roofs are designed to be lightweight. Therefore, they can be used on a large variety of structures.



The sedum plants we use have been selected to be easy to manage and do not need a large amount of watering, making them ideal for areas which may be overlooked but are difficult to access and maintain.

The sedum blankets contain a mixture of different species of sedum, specifically selected to provide a a variety of different textures, colours and flowering periods and are supplied with at least 85% coverage. They are designed to give consistent, all year round coverage of vegetation throughout the year.

Mixes of wildflowers, herbs and bulbs can also be incorporated into the blankets. We supply healthy, freshly cut sedum blankets.

## INSTALLATION

Extensive green roof systems are built up in individual layers from the waterproofed deck or insulation layer (inverted roof).

Each element of the system is supplied separately: the substrate will be delivered in bags, the drainage and filtration membranes come in rolls and the sedum is usually supplied rolled up into sedum blankets. They are delivered to site on pallets and will need to be moved to the roof top carefully to avoid damage.





The build-up is made up as follows (from base upwards):

- Wallbarn recycled polyester geotextile filter fabric. Wallbarn supplies a range of different geotextile fabrics and we recommend a fabric of at least 300gsm – code GE-PE-PECT-0300-Z.
- Protecto-drain. Flexible, cuspated and perforated membrane (made from HDPE, available in 8mm or 20mm, depending on drainage / attenuation requirement). This is loose laid onto the geotextile, cup-side up. This collects water but also allows excess water to escape through the perforations into the roof outlets.
- Wallbarn recycled polyester geotextile filter fabric, to allow water to pass through the system but to prevent substrate particulates from blocking the drain.
- Lightweight engineered substrate (manufactured from a blend of crushed aggregate and green waste to form a gritty mineral based low nutrient mix).
- The sedum blanket is then rolled out onto the substrate and gently pressed into place. Alternatively, plug plants are distributed over the surface.







### **BIODIVERSE ROOF SYSTEMS**

Biodiverse roofs and brown roofs are two different things:

- · Biodiverse roofs are where seed or plants are introduced into the substrate at the time of construction.
- A brown roof is where the substrate surface is left to self-vegetate from windblown and bird lime seed dispersal.

After several years both type of roof may look the same as the vegetation reaches a maturity.



They have become a popular type of roof garden finish in recent years as they are seen by many planners as a more natural, rugged urban feature and can offer a greater diversity of species as well as prolonged foraging for insects. The concept of biodiverse roofs is that a plain, low nutrient environment is created at roof level.

Tough, hardy plants will start to germinate in the substrate in a natural way, replicating wild urban spaces that are found at ground level. Wallbarn uses wildflower seeds that are mixed into the substrate, plug-plants or our new pre-seeded BeeMat (two layers of biodegradable fabric impregnated with wildflower seeds to guarantee an even spread, and to provide an ideal climate for germination).

Biodiverse roofs require fairly little maintenance. They still offer sound acoustic and temperature insulation properties to the building, and will help to attenuate water runoff from the rooftop to a significant degree. The substrate level is normally up to 150mm, which offers a medium weight build-up, usually no heavier than 120kg per m<sup>2</sup>.

Often objects such as rotting tree stumps, stones and rocks can be introduced onto the area to encourage insects and other wildlife. Waste material from the construction process, such as crushed aggregate and concrete, can be introduced into the substrate, adding to a sense of recycling elements of the project.

However, caution must be exercised when using waste from the site to avoid contaminated material or sharp objects, which could damage the waterproofing being placed onto the roof.

Biodiverse roofs can be used to replicate and replace the ground terrain prior to construction taking place.

Wallbarn **M-Tray**<sup>®</sup> can be produced as biodiverse modular roof system by adapting substrate and vegetation type to suit the project requirements.



## INTENSIVE GREEN ROOFS

Intensive green roofs consist of much deeper substrates which give far greater scope to design and grow more interesting and elaborate gardens onto concrete decks.

They are more akin to traditional landscaping but positioned on a roof.



So long as the structure can support the weight, almost unlimited planting and landscaping can be achieved, including large shrubs, grassland, flowerbeds and even trees. Intensive green roofs tend to be areas where greater access and people traffic is envisaged.

Intensive green roofs offer considerable benefits to the urban landscape far and above anything a light sedum roof can offer. With the increased soil levels and intricate planting, natural gardens and parkland can be recreated on rooftop level. Wallbarn provides design consultation to integrate hard and soft landscaping materials to maximise the project potential.

We supply all components required for intensive green roof systems which allow the installer to purchase drainage materials, soils and other associated products from one single source. Issues such as increased weight, irrigation, and maintenance, need to be considered at early design stage.

- · Intensive green roof systems magnify the environmental and aesthetic benefits of green roofs
- They offer greater biodiversity
- · There is more dust and pollution absorption
- · They give a higher level of water attenuation and delay of water run-off
- · They give improved thermal and sound insulation benefits
- Lush, luxurious roof gardens have been proven to increase the value and accelerate the take-up of buildings when offered on the market. This can increase the speed of sale as well as rental yield
- The footprint of the building is being optimised. There is less wasted space in densely populated areas and there is increased amenity value

The build-up of intensive green roof systems differs from project to project and as such, Wallbarn should always be consulted at concept stage to advise on correct product selection and use, particularly in relation to the vast array of waterproof systems used in UK. Intensive green roofs are also far more complex than the sedum and extensive roofs. Even with lightweight materials being used in the soil substrate, the depth of it means weight loadings are vastly increased.

Therefore a different protection, drainage and filtration build-up is required for increased drainage capacity and load bearing. Irrigation needs to be anticipated at an early stage. Designers need to imagine what they want the gardens to look like post construction. This will dictate the plant selection, which will in turn dictate the levels of irrigation and weight of saturated soil within the system. Structural engineers need to be advised of the stresses involved at design stage – not at retro-fit stage.

### ACCESSORIES FOR GREEN ROOFS

Wallbarn provides solutions for rooftop living and we offer a number of products to help complete the whole landscaping package.

### ALUMINIUM ANGLE

Parapets and upstands should be kept clear of plants, to avoid roots clogging outlets and vents, and to reduce fire risk.

This is in accordance with the GRO code of practice for green roof construction.

A border of rounded riverstone pebbles should be constructed around the edges. An aluminum angle should be installed to create the separation between those growing elements and areas such as drains and roof lights.



The profile is right angled, so it can sit underneath either the M-Tray® or the pebbles and be weighted down sufficiently.





It can be mechanically fixed to the surface beneath, but if this is not possible due to the waterproofing membrane's integrity, the angle can be ballasted.



Where there is an exposed edge with no parapet, the perforated aluminium angle can be used to provide an edge to the green roof itself. It is recommended that the angle is mechanically fixed to the deck in some way. The pebbles are then installed the other side. This ensures free flow of drainage water.

### IRRIGATION SYSTEMS

Wallbarn can supply a range of irrigation systems for installation with extensive sedum green roofs as well as intensive roof gardens.

These range from simple timer based sprinkler networks to fully automated, web based irrigators, which will feature drought and leak detectors, separate growing zones and control panels.



### HARD LANDSCAPING

Green roof systems, whether being the roll-out version or **M-Tray**<sup>®</sup>, can be constructed so that soft landscaping and hard landscaping fit seamlessly.



Areas such as paving or timber decking (laid onto Wallbarn ASP or TD pedestals) can be built up to the same height as the vegetation, creating one seamless garden level.

### SUBSTRATE FOR GREEN ROOFS

Wallbarn has developed its own specially designed substrate to nurture and sustain sedum and wildflower plants in the longterm on green roofs. We have worked with leading stock growers, construction consultants and soil experts to develop a suitable substrate for use in green roofing.

We have tested substrate components and ingredients both in the laboratory and in field trials; over a period of more than 24 months to establish the optimum.

The key requirements for this specially mixed compound which we have ensured are included are:

- A free draining mix water needs to be able to escape to avoid overloading the roof and drowning the plants.
- Lightweight substrate sufficient ballast to prevent wind erosion is needed but heavy ingredients should be avoided.
- Strong healthy plants compare the root growth in Wallbarn's M-Tray® modules, reaching down to the full 100mm to green roof systems which use only rubble or crushed bricks. Rubble will compress to a solid mass over time and the roots cannot penetrate it, leading to weak plants and significant die-back.
- Nutrient levels the substrate cannot be simply brick dust as

this prevents root growth. The mixture needs to have enough nutrients to help the sedum plants grow and develop, but not too high a nutrient level as this can encourage growth of weeds.

- Longevity we need to ensure that the substrate does not oxidize to too great a level. Some topping up will be required on all green roofs as nutrients are used up and plants grow, this substrate is developed for long-term plant sustenance.
- Sustainability although the exact recipe of our mixture is a closely guarded secret, we use recycled green waste from a variety of sources, recycled coir, our own compost, local grit/aggregate and recycled construction waste to create our substrate mix.



We can supply this substrate in 25 kg bags for smaller projects or in 1m<sup>3</sup> jumbo bags for larger projects. Ask us for more details.



FOR MORE INFORMATION PLEASE CONTACT:

WALLBARN LTD

UNIT 16, CAPITAL BUSINESS CENTRE • 22 CARLTON ROAD • SOUTH CROYDON • CR2 OBS • UK

T: +44 (D)20 8916 2222 • F: +44 (D)20 8916 2223

E: SALES@WALLBARN.COM • W: WWW.WALLBARN.COM